

### ASSEMBLY INSTRUCTIONS COASTER FINE FURNITURE



Fine Furniture for every stage of life

203507(B1&B2) Vanity Mirror & Desk

COASTERFURNITURE.COM

REVISION 0: 12/18/2020

#### **ASSEMBLY INSTRUCTIONS**

## COAS

#### **ASSEMBLY TIPS:**

- 1. Remove hardware from box and sort by size.
- 2. Please check to see that all hardware and parts are present prior to start of assembly.
- 3. Please follow attached instructions in the same sequence as numbered to assure fast & easy assembly.



#### WARNING!

- 1. Don't attempt to repair or modify parts that are broken or defective. Please contact the store immediately.
- 2. This product is for home use only and not intended for commercial establishments.



ASSEMBLY TIME

10 MINUTES

### **PARTS IDENTIFICATION**

#### **B1 (BOX 1)**

A MIRROR

1PC

B MIRROR SUPPORT

2PCS

C ADAPTOR



1PC

**B2 ( BOX 2)** 

**D** DESKTOP



1PC

**E BACK PANEL** 



1PC

**F COMPARTMENT** 



2PCS

#### **HARDWARE IDENTIFICATION**

#### Z-B1 (BOX 1) - HARDWARE PACK IS LOCATED IN 203507 (B1)

LONG FLAT HEAD

1 SCREW (M4 x 32mm - RBW)

**+** 

8PCS

#### Z-B2 (BOX 2) - HARDWARE PACK IS LOCATED IN 203507 (B2)

2 ALLEN WRENCH (M4 x 60MM - BLK)



1PC

LOCK WASHER



2PCS

SHORT FLAT
3 HEAD SCREW

(M4 x 25mm - RBW)



11PCS

6 FLAT WASHER (1/4" X 19mm - BLK)



2PCS

4 BOLT (M6 x 30mm - BLK)



2PCS

WOOD DOWEL (M6 x 20mm)



4PCS

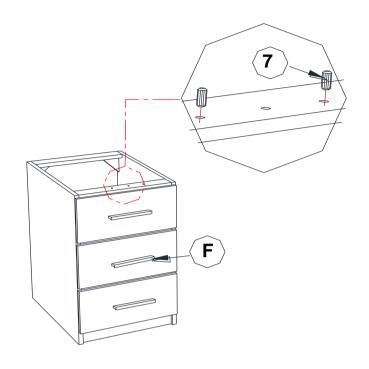
PAGE 2 OF 5

COASTERFURNITURE.COM

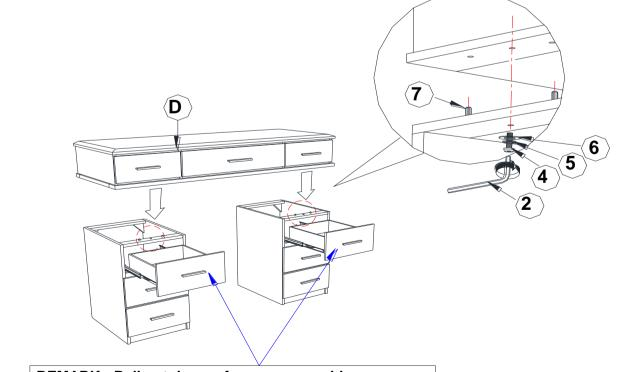
# COASTER

#### **ASSEMBLY INSTRUCTIONS**

### STEP 1



### STEP 2



**REMARK**: Pull out drawer for easy assembly process

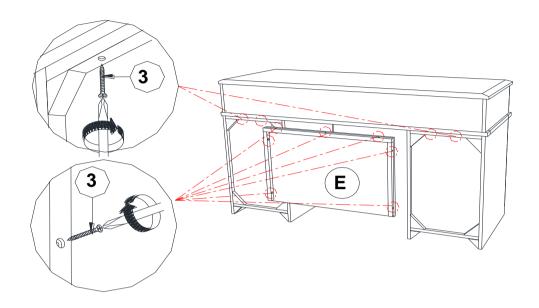
PAGE 3 OF 5

COASTERFURNITURE.COM



#### **ASSEMBLY INSTRUCTIONS**

### STEP 3



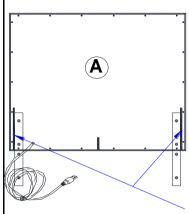
# STEP 4 COMPLETE

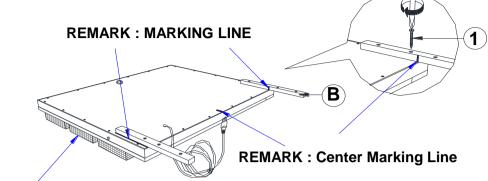




#### **ASSEMBLY INSTRUCTIONS**





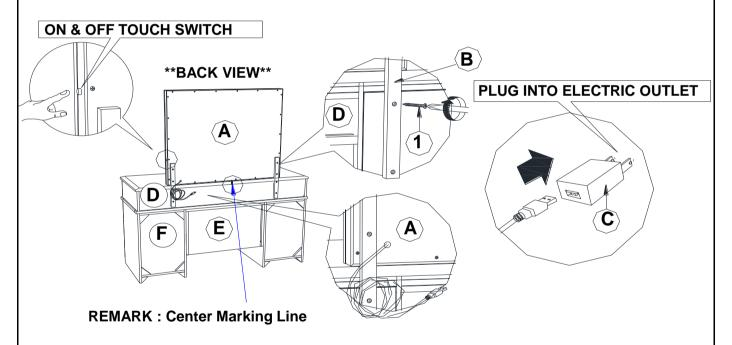


**REMARK**: Support Polyfoam to avoid Light Bulb from damage

before fix the mirror support.

**REMARK: Follow Marking Line** 

#### STEP 6



### STEP 7 **COMPLETE**

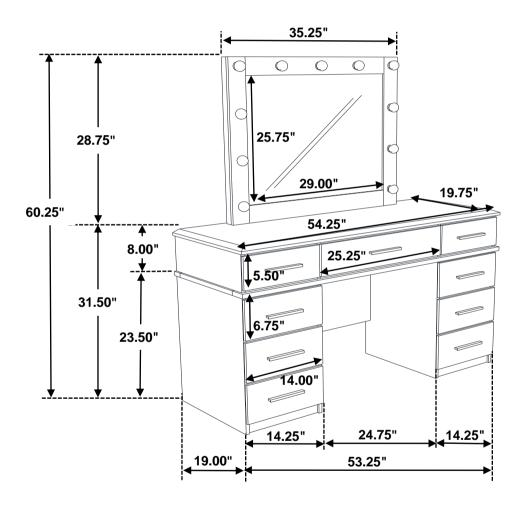


PAGE 5 OF 5

COASTERFURNITURE.COM



Inner Size of Drawer (Top Center) : 23.25"W X 12.50"D X 3.00"H X 0.25"T Inner Size of Drawer (Others) : 12.50"W X 11.25"D X 3.00"H X 0.25"T



Note: Dimension tolerence ± 5%