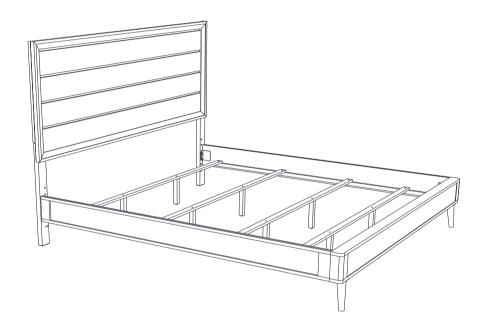


# ASSEMBLY INSTRUCTIONS COASTER FINE FURNITURE



Fine Furniture for every stage of life

222701KE (B1&B2) <u>Eastern King Bed</u>

REVISION 0 : 10/16/2018 REVISION 1 : 01/02/2019 REVISION 2 : 12/18/2020



COASTERFURNITURE.COM

#### **ASSEMBLY INSTRUCTIONS**

#### **ASSEMBLY TIPS:**

- 1. Remove hardware from box and sort by size.
- 2. Please check to see that all hardware and parts are present prior to start of assembly.
- 3. Please follow attached instructions in the same sequence as numbered to assure fast & easy assembly.



#### **WARNING!**

- 1. Don't attempt to repair or modify parts that are broken or defective. Please contact the store immediately.
- 2. This product is for home use only and not intended for commercial establishments.



ASSEMBLY TIME

20 MINUTES

### **PARTS IDENTIFICATION**

#### **B1 (BOX 1)**

A	HEADBOARD PANEL		1PC	
В	FOOTBOARD		1PC	
С	RIGHT HEADBOARD LEG		1PC	
D	LEFT HEADBOARD LEG		1PC	
E	BED SLAT		4PCS	
F	BED SLAT SUPPORT WITH LEVELER		8PCS	
G	FOOTBOARD LEG		2PCS	
B2 ( BOX 2)				
Н	BED RAIL		2PCS	
нв	222701KE(B1) FROM BOX 1 HEADBOARD COMPLETE		1PC	
FB	222701KE(B1) FROM BOX 1 FOOTBOARD		1PC	

PAGE 2 OF5



#### **ASSEMBLY INSTRUCTIONS**

#### **ASSEMBLY TIPS:**

- 1. Remove hardware from box and sort by size.
- 2. Please check to see that all hardware and parts are present prior to start of assembly.
- 3. Please follow attached instructions in the same sequence as numbered to assure fast & easy assembly.



#### **WARNING!**

- 1. Don't attempt to repair or modify parts that are broken or defective. Please contact the store immediately.
- 2. This product is for home use only and not intended for commercial establishments.

### **HARDWARE IDENTIFICATION**

#### **Z-B1 (BOX 1) - HARDWARE PACK IS LOCATED IN 222701KE (B1)**

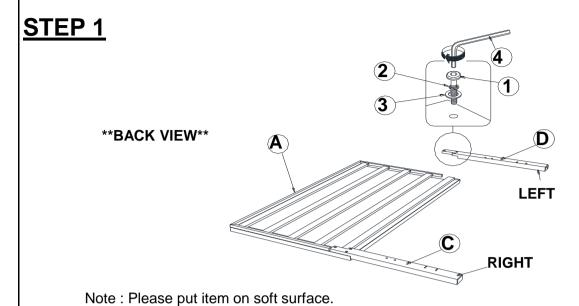
1	BOLT (M6 x 30mm - BLK)	6PCS
2	LOCK WASHER (1/4" - BLK)	6PCS
3	FLAT WASHER (1/4"ID x 13mm - BLK)	6PCS
4	SMALL ALLEN WRENCH (M4 x 60mm - BLK)	1PC
5	BIG ALLEN WRENCH (M5 x 65mm - BLK)	1PC
6	FLAT HEAD SCREW (M4 x 32mm - RBW)	8PCS

#### NOTE:

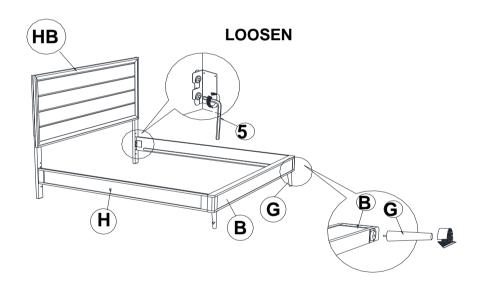
Phillips head screw driver is required in the assembly process; however, manufacturer does not provide this item.



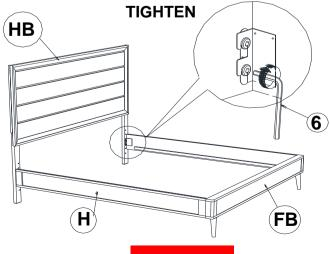
#### **ASSEMBLY INSTRUCTIONS**



### STEP 2



### STEP 3

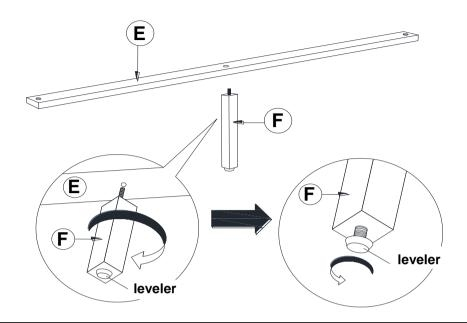


PAGE 4 OF 5

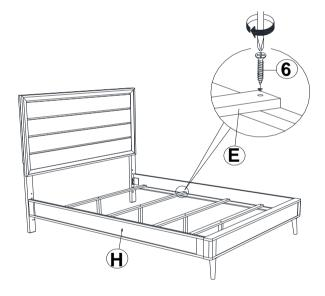


#### **ASSEMBLY INSTRUCTIONS**

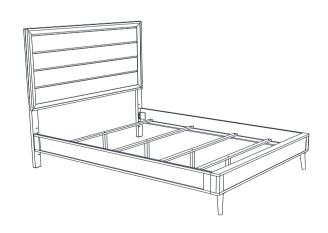
### STEP 4



## STEP 5



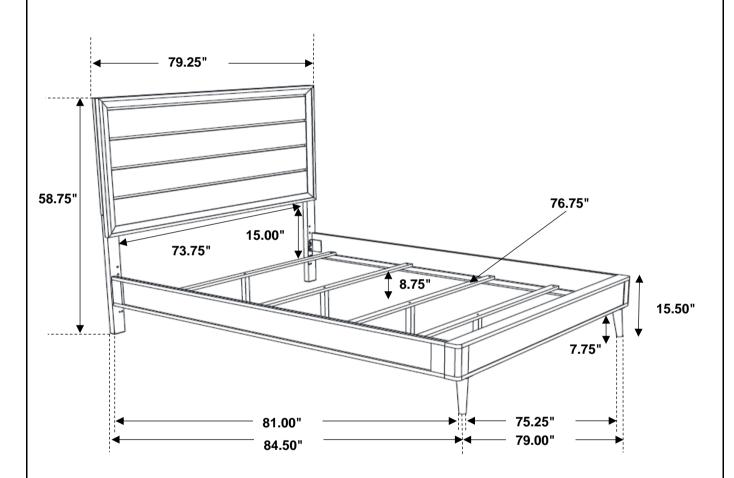
# STEP 6 COMPLETE



PAGE 5 OF 5



Inner Size: 76.75"W X 81.00"D



Note: Dimension tolerance ±5%