

ASSEMBLY INSTRUCTIONS COASTER FINE FURNITURE



Fine Furniture for every stage of life

223321Q (B1-B3) Queen Bed

REVISION 0:09/13/2024

PAGE 1 OF 5

COASTERFURNITURE.COM

COASTER

ASSEMBLY INSTRUCTIONS

ASSEMBLY TIPS:

- 1.Remove hardware from box and sort by size.
- 2.Please check to see that all hardware and parts are present prior to start of assembly.
- 3.Please follow attached instructions in the same sequence as numbered to assure fast & easy assembly.

WARNING!



- 1.Don't attempt to repair or modify parts that are broken or defective. Please contact the store immediately.
- 2. This product is for home use only and not intended for commercial establishments.



ASSEMBLY TIME

20 MINUTES

PARTS IDENTIFICATION

B1 (BOX 1)

<u> </u>	(DOX I)				R			
Α	HEADBOARD PANEL		1PC	C RIGHT C HEADBOARD LEG		1PC		
В	LEFT HEADBOARD LEG		1PC	D HEADBOARD BOTTOM RAIL		1PC		
B2 (BOX 2)								
E	FOOTBOARD		1PC					
B3 (BOX 3)								
F	BED RAIL		2PCS	H BED SLAT SUPPORT WITH LEVELER		4PCS		
G	BED SLAT		4PCS		·			
НВ	223321Q (B1) FROM BOX 1 HEADBOARD COMPLETE		1PC	223321Q (B2) FROM BOX 2 FOOTBOARD COMPLETE		1PC		

ASSEMBLY INSTRUCTIONS



- 1.Remove hardware from box and sort by size.
- 2.Please check to see that all hardware and parts are present prior to start of assembly.
- 3.Please follow attached instructions in the same sequence as numbered to assure fast & easy assembly.

WARNING!



- 1.Don't attempt to repair or modify parts that are broken or defective. Please contact the store immediately.
- 2. This product is for home use only and not intended for commercial establishments.

HARDWARE IDENTIFICATION

Z-B1 (BOX 1) - HARDWARE PACK IS LOCATED IN 223321Q (B1)

1	BOLT (5/16" x 38mm - RBW)	10PCS	3 FLAT WASHER 10PCS
2	LOCK WASHER (5/16" - RBW)	10PCS	4 ALLEN WRENCH (74*30*4mm - RBW) 1PC

Z-B3 (BOX 3) - HARDWARE PACK IS LOCATED IN 223321Q (B3)

5	THREADED BOLT (5/16" x 75mm - RBW)	8PCS	8	WRENCH (13MM - RBW)		1PC
6	U-SQUARE WASHER (25 x 15 x 2mm - RBW)	8PCS	9	FLAT HEAD SCREW (4 x 32mm - RBW)	(A) THILLIAN IN THE	8PCS
7	HEX NUT (5/16" x 17mm - RBW)	8PCS				

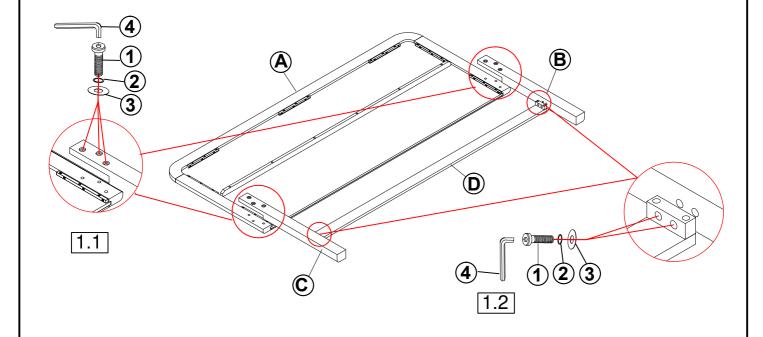
NOTE:

Phillips head screw driver is required in the assembly process; however, manufacturer does not provide this item.

COASTER

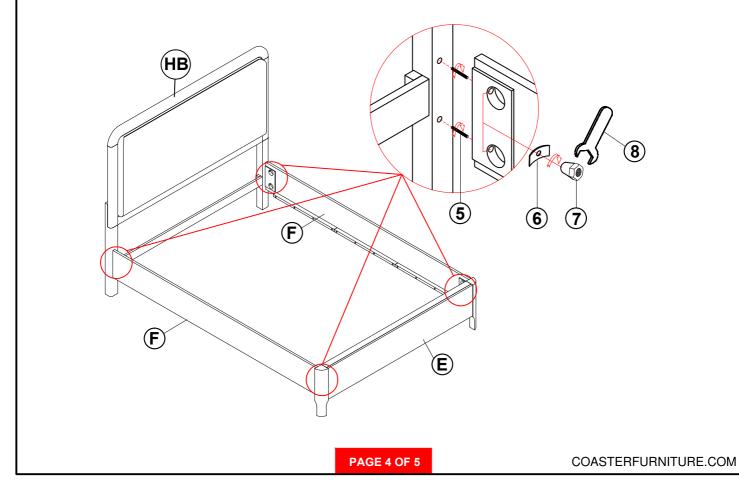
ASSEMBLY INSTRUCTIONS

STEP 1



BACK VIEW

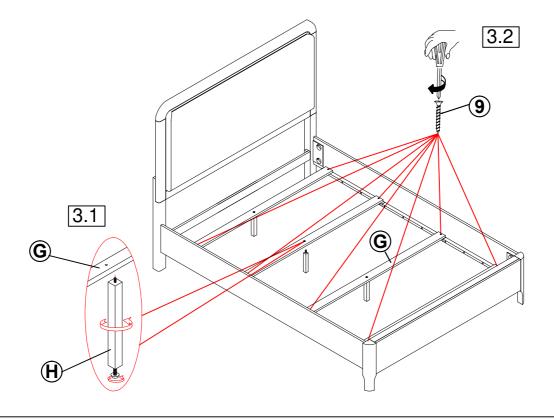
STEP 2



ASSEMBLY INSTRUCTIONS

COASTER*

STEP 3



STEP 4 COMPLETE

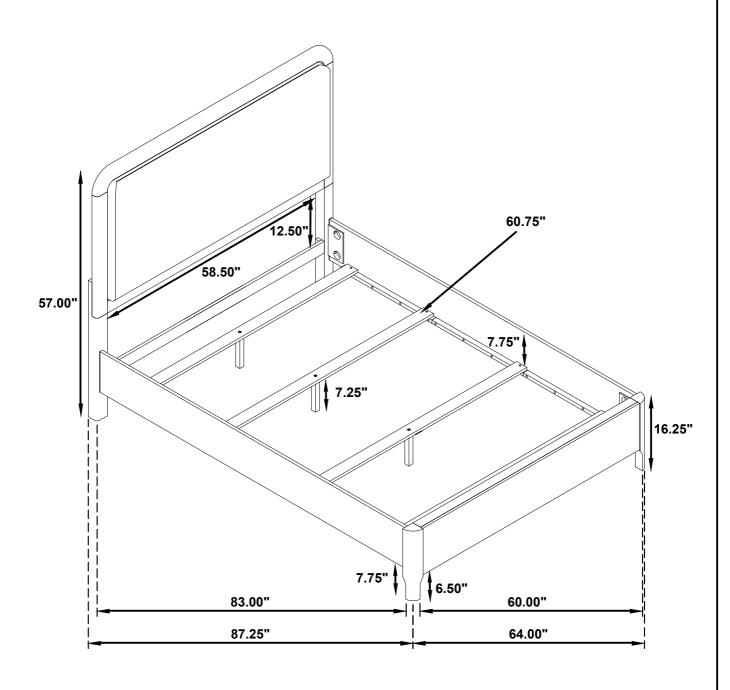




COASTERFURNITURE.COM



Inner Size: 60.75"W x 83.00"D



Note : Dimension tolerance $\pm 5\%$