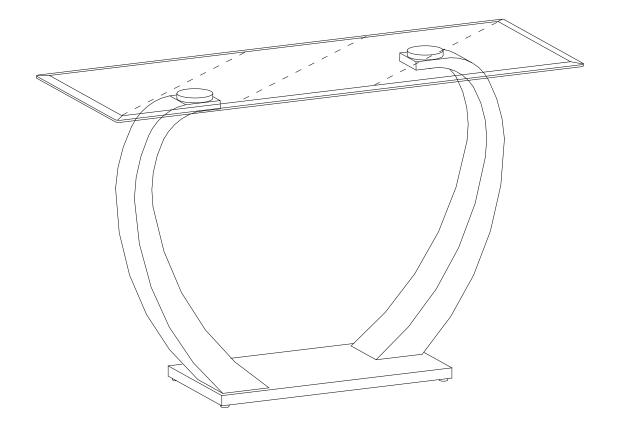


ASSEMBLY INSTRUCTIONS COASTER FINE FURNITURE



Fine Furniture for every stage of life

REVISION 0 : 05/06/2019



PAGE 1 OF 4

COASTERFURNITURE.COM

ITEM:701239(B1-B2)

ASSEMBLY INSTRUCTIONS



ASSEMBLY TIPS:

- 1. Remove hardware from box and sort by size.
- Please check to see that all hardware and parts are present prior to start of assembly.
 Please follow attached instructions in the same sequence as numbered to assure fast & easy assembly.

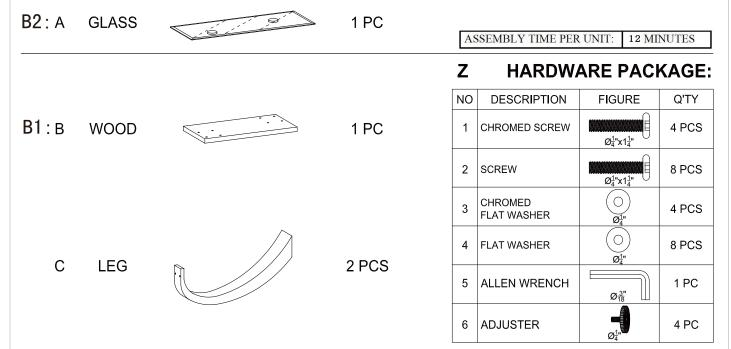


WARNING!

1. Don't attempt to repair or modify parts that are broken or defective. Please contact the store immediately.

2. This product is for home use only and not intended for commercial establishments.



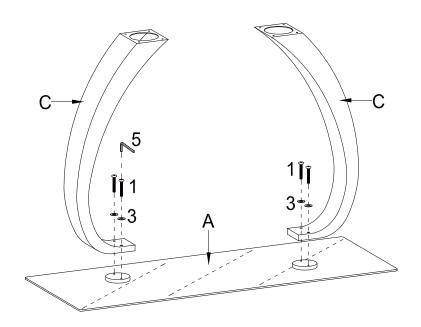


Hardware pack is located in 701239B1

PAGE 2 OF 4

ITEM: **701239 (B1-B2)** ASSEMBLY INSTRUCTIONS STEP 1





STEP 2

