

## ASSEMBLY INSTRUCTIONS COASTER FINE FURNITURE



Fine Furniture for every stage of life

## 931146 ACCENT TABLE

REVISION 0: 06/03/2019 REVISION 1: 08/22/2019

PAGE 1 OF 5

COASTERFURNITURE.COM



COASTERFURNITURE.COM

#### **ASSEMBLY TIPS:**

- 1. Remove hardware from box and sort by size.
- 2. Please check to see that all hardware and parts are present prior to start of assembly.
- 3. Please follow attached instructions in the same sequence as numbered to assure fast & easy assembly.



#### WARNING!

- 1. Don't attempt to repair or modify parts that are broken or defective. Please contact the store immediately.
- 2. This product is for home use only and not intended for commercial establishments.

ASSEMBLY TIME 35 MINUTES

### PARTS IDENTIFICATION

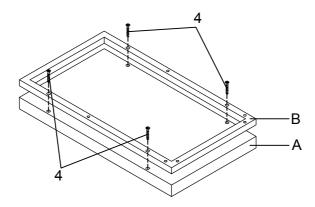
| A                       | ТОР                              |           |      |   |                            |                | 1PC  |
|-------------------------|----------------------------------|-----------|------|---|----------------------------|----------------|------|
| В                       | TOP FRAME                        | TOP FRAME |      |   |                            |                |      |
| С                       | BOTTOM FRAME                     |           |      |   |                            |                | 1PC  |
| D                       | LEG                              |           |      |   |                            |                | 2PCS |
| E                       | SUPPORT LEG                      |           |      |   |                            |                |      |
| HARDWARE IDENTIFICATION |                                  |           |      |   |                            |                |      |
| 1 (                     | SMALL BOLT<br>(3/16" x 12mm BLK) |           | 6PCS | 4 | SCREW<br>(8# x 1-1/4" BLK) | <b>Day Day</b> | 4PCS |
| 2                       | SHORT BOLT<br>(1/4" x 22mm BLK)  |           | 2PCS | 5 | SUCTION CUP<br>(¢6.3mm)    |                | 4PCS |
| 3                       | LONG BOLT<br>(1/4" x 38mm BLK)   |           | 2PCS | 6 | ALLEN WRENCH<br>(4mm)      |                | 1PC  |
|                         |                                  |           |      |   |                            |                |      |

PAGE 2 OF 5

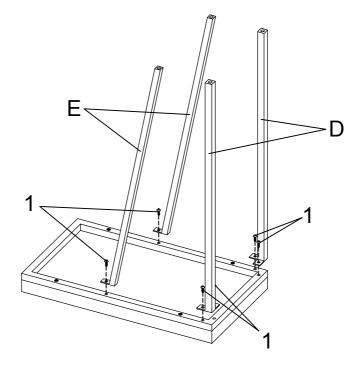


STEP 1

Do not tighten until each step is completed or instructed.



### STEP 2

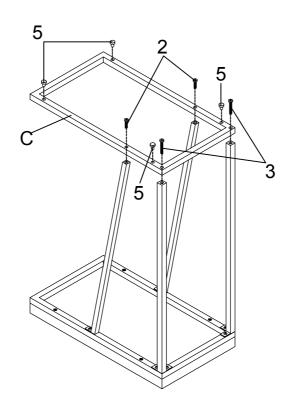


PAGE 3 OF 5

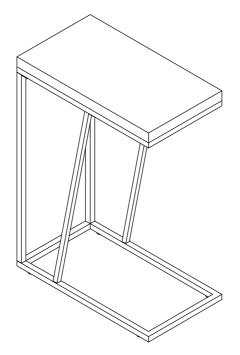
COASTERFURNITURE.COM



STEP 3



### STEP 4 COMPLETE



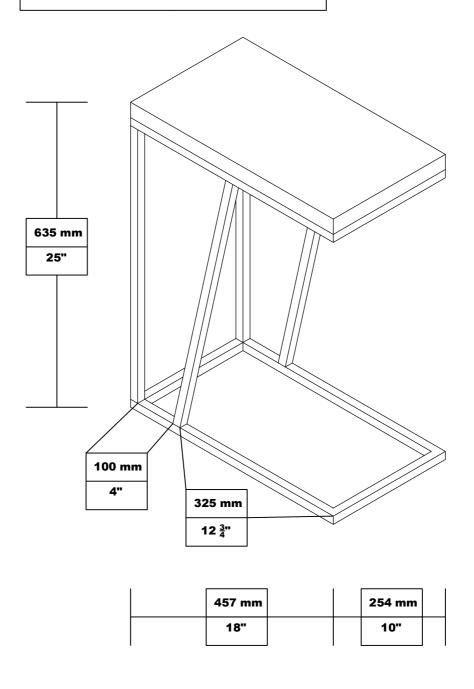
PAGE 4 OF 5

COASTERFURNITURE.COM



Product Size: 254 X 457 X 635 H (MM)

Product Size: 10" X 18" X 25"



Note: Dimension tolerance ±5%