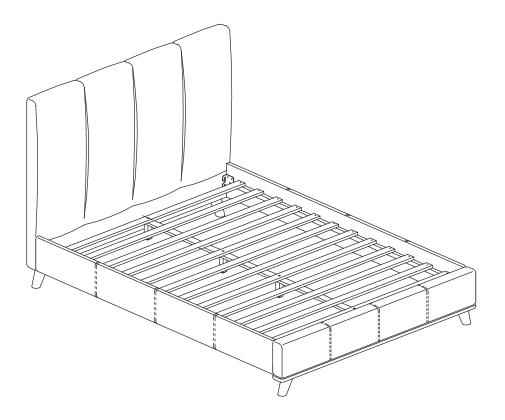


ASSEMBLY INSTRUCTIONS COASTER FINE FURNITURE



Fine Furniture for every stage of life

300626F (B1-B3) Full Bed

REVISION 0 : 12/20/2016 REVISION 1 : 11/12/2019

PAGE 1 OF 5

COASTERFURNITURE.COM

ASSEMBLY INSTRUCTIONS



ASSEMBLY TIPS:

- 1. Remove hardware from box and sort by size.
- 2. Please check to see that all hardware and parts are present prior to start of assembly.
- 3. Please follow attached instructions in the same sequence as numbered to assure fast & easy assembly.



WARNING!

- 1. Don't attempt to repair or modify parts that are broken or defective. Please contact the store immediately.
- 2. This product is for home use only and not intended for commercial establishments.



ASSEMBLY TIME

30 MINUTES

PARTS IDENTIFICATION

B1 (BOX 1)

A HEADBOARD PANEL



1PC

BED SLAT
WITHOUT HOLES

8PCS

B BED SLAT WITH HOLES



4PCS

B2 (BOX 2)

D FOOTBOARD PANEL



1PC

B3 (BOX 3)

E BED RAIL



2PCS

H CENTER RAIL

1PC

F HEADBOARD LEG



2PCS

CENTER RAIL
SUPPORT WITH LEVELER



4PCS

G FOOTBOARD LEG



2PCS

NOTE:

Phillips head screw driver is required in the assembly process; however, manufacturer does not provided this item.



ASSEMBLY TIPS:

- 1. Remove hardware from box and sort by size.
- 2. Please check to see that all hardware and parts are present prior to start of assembly.
- 3. Please follow attached instructions in the same sequence as numbered to assure fast & easy assembly.



WARNING!

- 1. Don't attempt to repair or modify parts that are broken or defective. Please contact the store immediately.
- 2. This product is for home use only and not intended for commercial establishments.

HARDWARE IDENTIFICATION

Z-B3 (BOX 3) - HARDWARE PACK IS LOCATED IN 300626F (B3)

1	SHORT BOLT (M8 x 20MM - RBW)	8PCS
2	MEDIUM BOLT (M6 x 50MM - RBW)	4PCS
3	LONG BOLT (M6 x 60MM - RBW)	4PCS
4	WOOD DOWEL (M8Ø x 30mm)	4PCS
5	FLAT HEAD SCREW (M4 x 32MM - RBW)	24PCS
6	SMALL ALLEN WRENCH (M4 x 100MM - BLK)	1PC
7	BIG ALLEN WRENCH (M5 x 65MM - BLK)	1PC

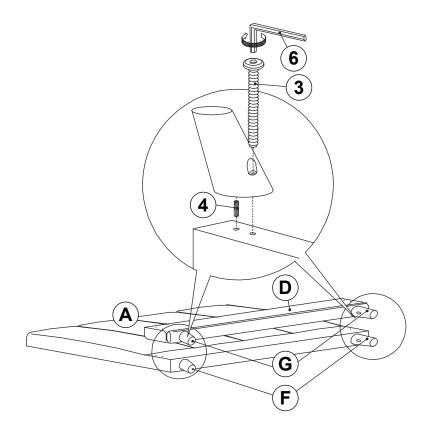
NOTE:

Phillips head screw driver is required in the assembly process; however, manufacturer does not provided this item.

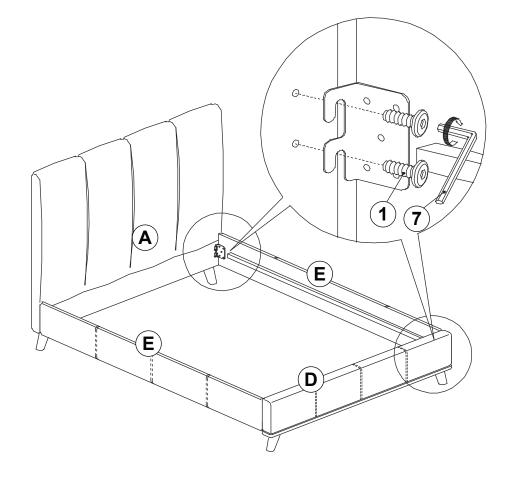


ASSEMBLY INSTRUCTIONS

STEP 1

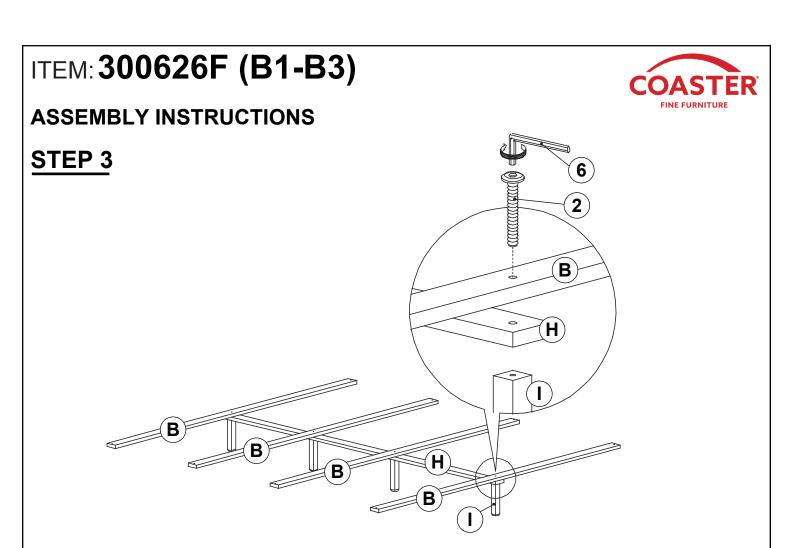


STEP 2

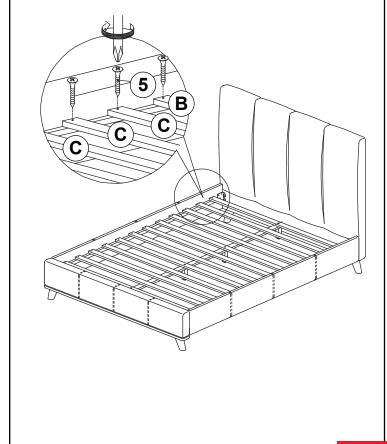


PAGE 4 OF 5

COASTERFURNITURE.COM







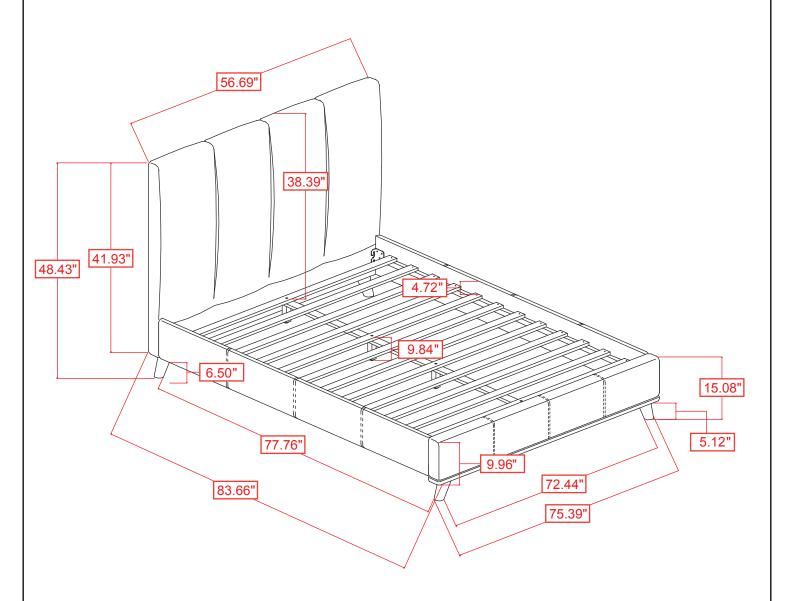
STEP 5 **COMPLETE**



PAGE 5 OF 5



INNER SIZE: 54.49" x 75.39"



Note: Dimension tolerance ± 5%

COASTERFURNITURE.COM