

ASSEMBLY INSTRUCTIONS COASTER FINE FURNITURE



Fine Furniture for every stage of life

223034 Mirror

ASSEMBLY INSTRUCTIONS



ASSEMBLY TIPS:

- 1. Remove hardware from box and sort by size.
- 2. Please check to see that all hardware and parts are present prior to start of assembly.
- 3. Please follow attached instruction in the same sequence as numbered to assure fast and easy assembly.



WARNING!

- 1. Don't attempt to repair or modify parts that are broken or defective. Please contact the store immediately.
- 2. This product is for home use only and not intended for commercial establishment.



ASSEMBLY TIME

10 MINUTES

PARTS IDENTIFICATION

A MIRROR

DRESSER
*FROM BOX ITEM # 223033

C MIRROR SUPPORT
(PACKED WITH MIRROR)

1 PC

2 PCS

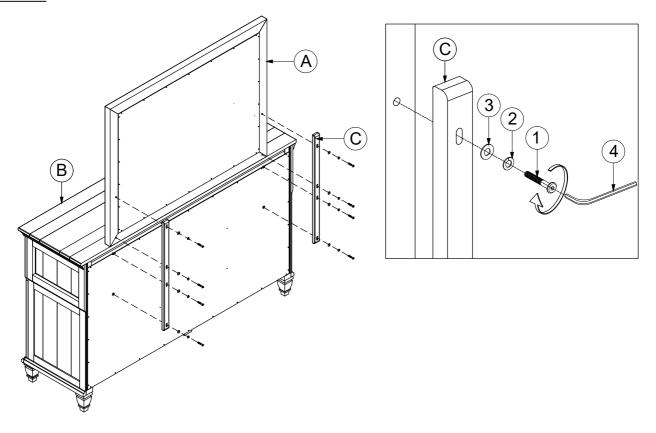
HARDWARE IDENTIFICATION

1	BOLT (M6 x 40mm - BLK)	8 PCS
2	LOCK WASHER (M6 - BLK)	8 PCS
3	FLAT WASHER (M6 - BLK)	8 PCS
4	ALLEN WRENCH (M4 - BLK)	1 PC


ASSEMBLY INSTRUCTIONS

STEP 1





STEP 2 COMPLETE





ASSEMBLY INSTRUCTIONS



ASSEMBLY TIPS:

- 1. Remove hardware from box and sort by size.
- 2. Please check to see that all hardware and parts are present prior to start of assembly.
- 3. Please follow attached instruction in the same sequence as numbered to assure fast and easy assembly.



WARNING!

- 1. Don't attempt to repair or modify parts that are broken or defective. Please contact the store immediately.
- 2. This product is for home use only and not intended for commercial establishment.

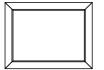


ASSEMBLY TIME

10 MINUTES

PARTS IDENTIFICATION

A MIRROR



1 PC

D LONG HANGING BAR (3mm X 32mm X 540mm - BLK)



2 PCS

HARDWARE IDENTIFICATION

5 PAN HEAD SCREW (8 x 2" - SR)

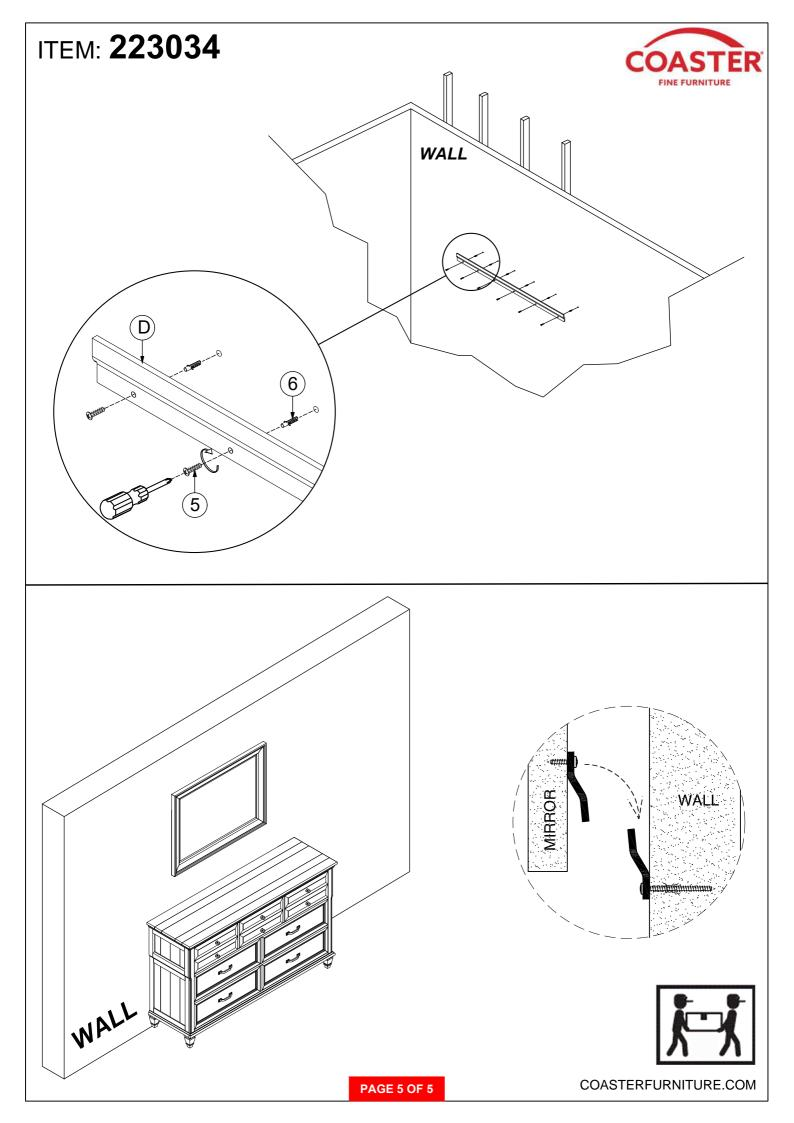


6 PCS

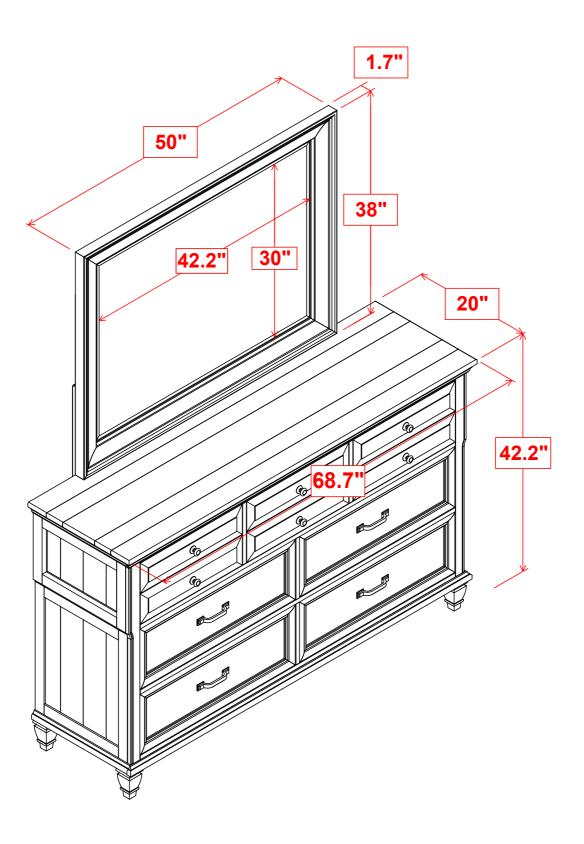
6 PLASTIC ANCHOR



6 PCS







NOTE: Dimension tolerance ±5%