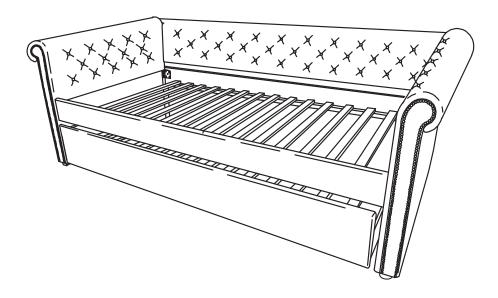


# ASSEMBLY INSTRUCTIONS COASTER FINE FURNITURE



Fine Furniture for every stage of life

300549(B1-B3) *Daybed* 

REVISION 0 : 05/18/2018 REVISION 1 : 02/03/2020

PAGE 1 OF 7

COASTERFURNITURE.COM

#### **ASSEMBLY INSTRUCTIONS**



#### **ASSEMBLY TIPS:**

- 1. Remove hardware from box and sort by size.
- 2. Please check to see that all hardware and parts are present prior to start of assembly.
- 3. Please follow attached instructions in the same sequence as numbered to assure fast & easy assembly.



#### WARNING!

- 1. Don't attempt to repair or modify parts that are broken or defective. Please contact the store immediately.
- 2. This product is for home use only and not intended for commercial establishments.



ASSEMBLY TIME

30 MINUTES

#### PARTS IDENTIFICATION

<u>B1</u>	(BOX 1)
A	LEFT SIDE

PANEL

1PC C ROLL SLAT

4SETS

B RIGHT SIDE PANEL



1PC

**D** BUN FOOT

4PCS

#### **B2 (BOX 2)**

**E BACK PANEL** 



1PC

BACK RAIL

1PC

F FRONT RAIL



1PC

#### **B3 (BOX 3)**

H TRUNDLE SIDE PANEL



2PCS

TRUNDLE FRONT PANEL



1PC

I TRUNDLE BACK PANEL



1PC

CASTER WITH SCREWS



6SETS

#### NOTE:

Phillips head screw driver is required in the assembly process; however, manufacturer does not provided this item.

#### **ASSEMBLY INSTRUCTIONS**



#### **ASSEMBLY TIPS:**

- 1. Remove hardware from box and sort by size.
- 2. Please check to see that all hardware and parts are present prior to start of assembly.
- 3. Please follow attached instructions in the same sequence as numbered to assure fast & easy assembly.



#### **WARNING!**

- 1. Don't attempt to repair or modify parts that are broken or defective. Please contact the store immediately.
- 2. This product is for home use only and not intended for commercial establishments.

#### **HARDWARE IDENTIFICATION**

#### Z-B2 (BOX 2) - HARDWARE PACK IS LOCATED IN 300549 (B2)

1	SHORT BOLT (M8 x 20MM - RBW)	<b>)</b>	16PCS	5	FLAT HEAD SCREW (M4 x 32MM - RBW)		16PCS
2	LONG BOLT (M6 x 50MM - RBW)	(M)	8PCS	6	SMALL ALLEN WRENCH (M4 x 65MM - BLK)	أ	1PC
3	LOCK WASHER (1/4" x 12 Ø - RBW)		4PCS	7	BIG ALLEN WRENCH (M5 x 65MM - BLK)		1PC
4	FLAT WASHER (1/4" x 19 Ø - RBW)	0	4PCS				

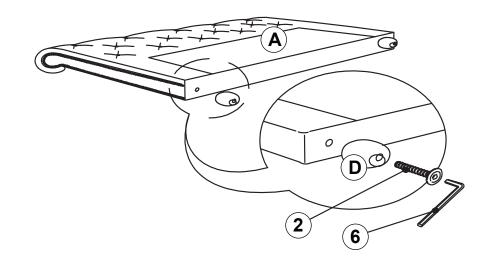
#### NOTE:

Phillips head screw driver is required in the assembly process; however, manufacturer does not provided this item.

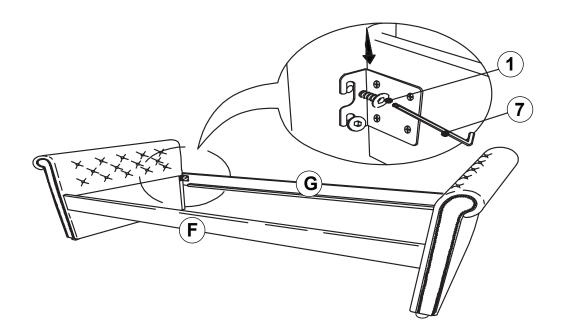
# COASTER

### **ASSEMBLY INSTRUCTIONS**

### STEP 1



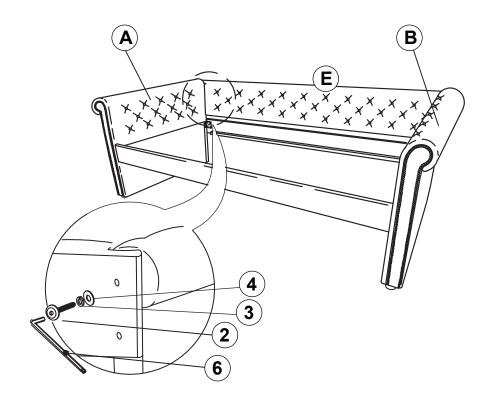
## STEP 2



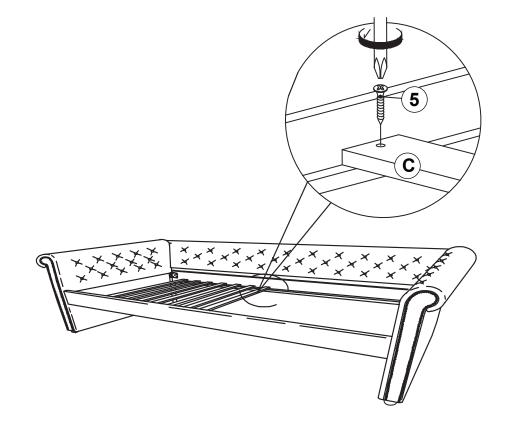
# COASTER

### **ASSEMBLY INSTRUCTIONS**

## STEP 3



### STEP 4



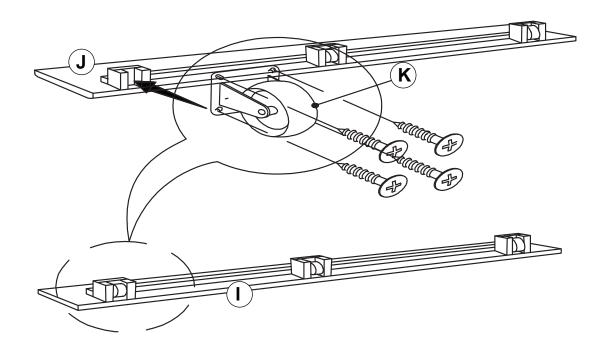
PAGE 5 OF 7

COASTERFURNITURE.COM

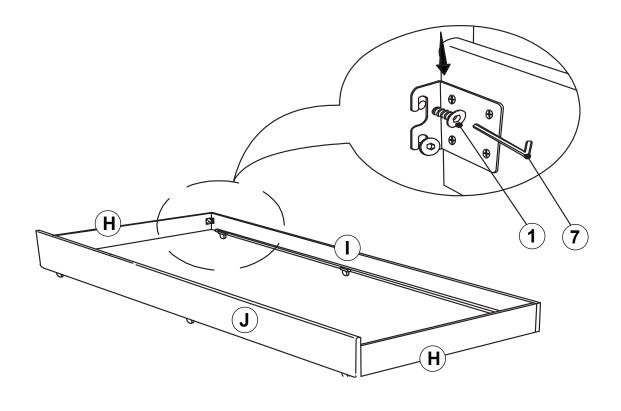
# COASTER\*

### **ASSEMBLY INSTRUCTIONS**

## STEP 5



## STEP 6



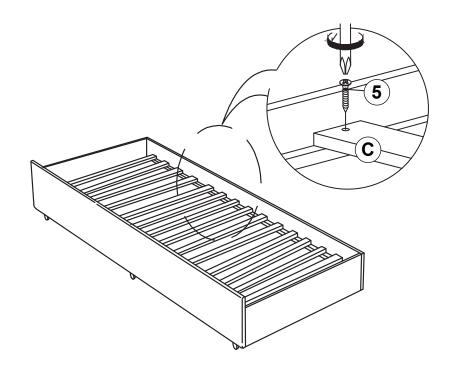
PAGE 6 OF 7

COASTERFURNITURE.COM

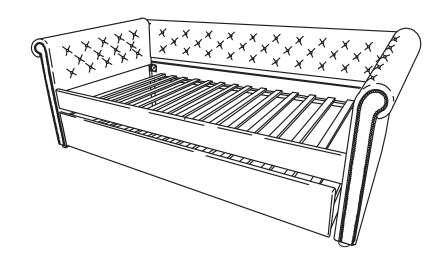
# COASTER

### **ASSEMBLY INSTRUCTIONS**

### STEP 7



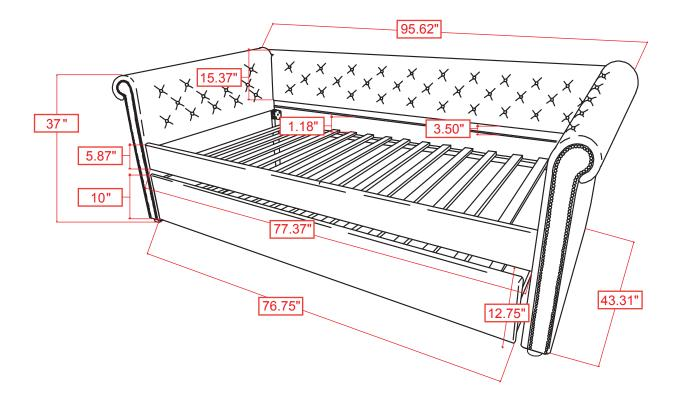
# STEP 8 COMPLETE







UPPER INNER SIZE : 39.62" x 75.62"
TRUNDLE INNER SIZE : 39.62" x 75.25"



Note: Dimension tolerance ±5%