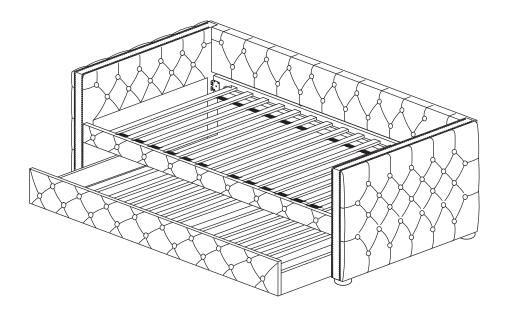


ASSEMBLY INSTRUCTIONS COASTER FINE FURNITURE



Fine Furniture for every stage of life

302161(B1&B2) Daybed

REVISION 0 : 07/12/2018 REVISION 1 : 08/03/2020 PAGE 1 OF 8

COASTERFURNITURE.COM

ASSEMBLY INSTRUCTIONS



ASSEMBLY TIPS:

- 1. Remove hardware from box and sort by size.
- 2. Please check to see that all hardware and parts are present prior to start of assembly.
- 3. Please follow attached instructions in the same sequence as numbered to assure fast & easy assembly.



WARNING!

- 1. Don't attempt to repair or modify parts that are broken or defective. Please contact the store immediately.
- 2. This product is for home use only and not intended for commercial establishments.



ASSEMBLY TIME

30 MINUTES

PARTS IDENTIFICATION

B1 (BOX 1)								
A	LEFT SIDE PANEL		1PC	D	BUN FOOT		4PCS	
В	RIGHT SIDE PANEL		1PC	E	TRUNDLE SIDE PANEL		2PCS	
С	ROLL SLAT (7PCS)		2SETS	F	TRUNDLE ROLL SLAT (5PCS)		2SETS	
B2 (BOX 2)								
G	BACK PANEL		1PC	К	TRUNDLE BACK PANEL		1PC	
Н	FRONT RAIL		1PC	L	TRUNDLE SLAT		3PCS	
I	BACK RAIL		1PC	М	CASTER WITH SCREW		6SETS	
J	TRUNDLE FRONT PANEL		1PC					

NOTE:

Phillips head screw driver is required in the assembly process; however, manufacturer does not provided this item.

ASSEMBLY INSTRUCTIONS



ASSEMBLY TIPS:

- 1. Remove hardware from box and sort by size.
- 2. Please check to see that all hardware and parts are present prior to start of assembly.
- 3. Please follow attached instructions in the same sequence as numbered to assure fast & easy assembly.



WARNING!

- 1. Don't attempt to repair or modify parts that are broken or defective. Please contact the store immediately.
- 2. This product is for home use only and not intended for commercial establishments.

HARDWARE IDENTIFICATION

Z-B2 (BOX 2) - HARDWARE PACK IS LOCATED IN 302161(B2)

1	SHORT BOLT (M8 x 20MM - RBW)		16PCS
2	LONG BOLT (M6 x 50MM - RBW)	@ nnnnnn	20PCS
3	LOCK WASHER (15/64" x 13 Ø - RBW)		16PCS
4	BIG FLAT WASHER (15/64" x 19 Ø - RBW)	0	4PCS
5	SMALL FLAT WASHER (15/64" X 13 Ø - RBW)	(0)	12PCS
6	FLAT HEAD SCREW (M4 x 32MM - RBW)		16PCS
7	SMALL ALLEN WRENCH (M4 x 100MM - BLK)		1PC
8	BIG ALLEN WRENCH (M5 x 65MM - BLK)		1PC

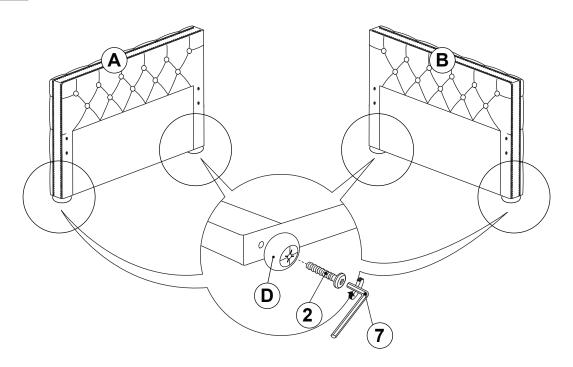
NOTE:

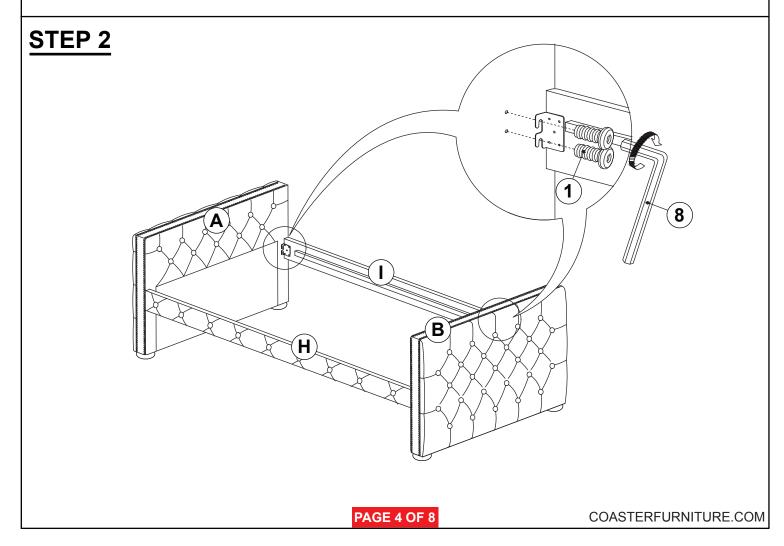
Phillips head screw driver is required in the assembly process; however, manufacturer does not provided this item.

COASTER

ASSEMBLY INSTRUCTIONS

STEP 1

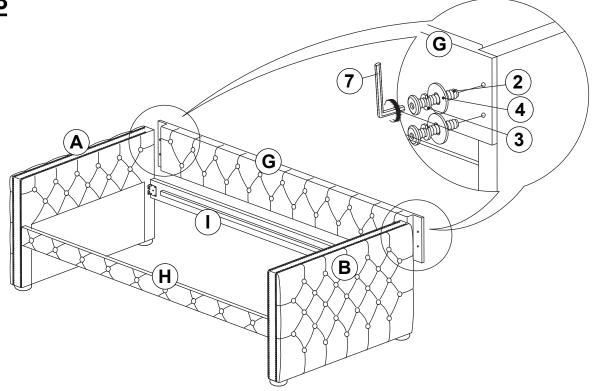




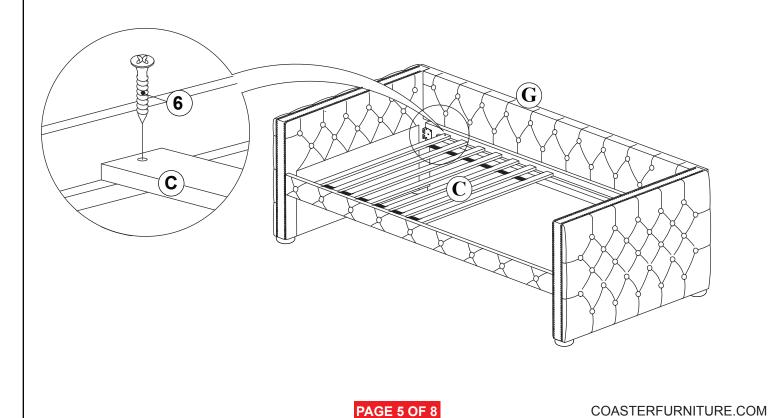


ASSEMBLY INSTRUCTIONS

STEP 3



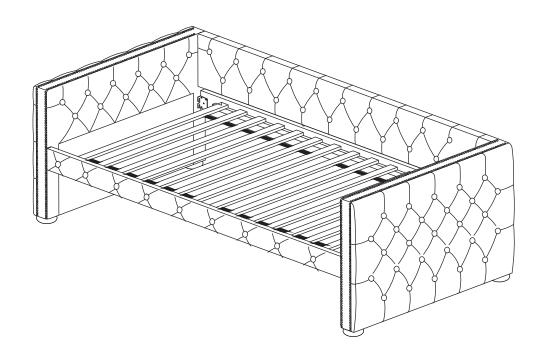
STEP 4



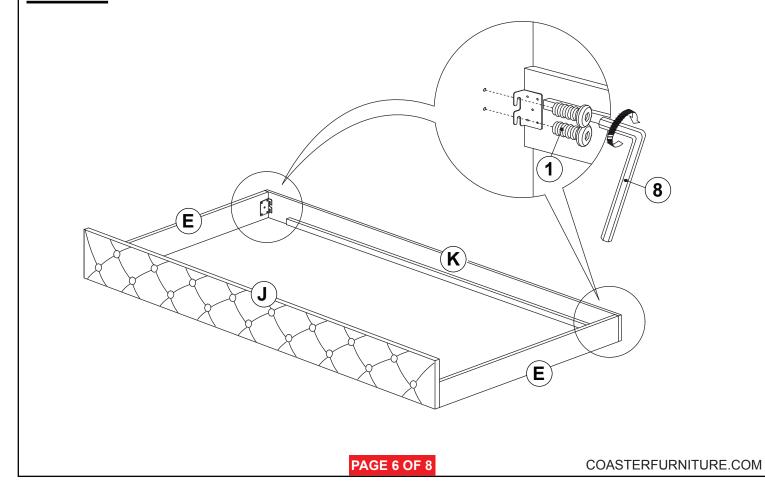
COASTER

ASSEMBLY INSTRUCTIONS

STEP 5



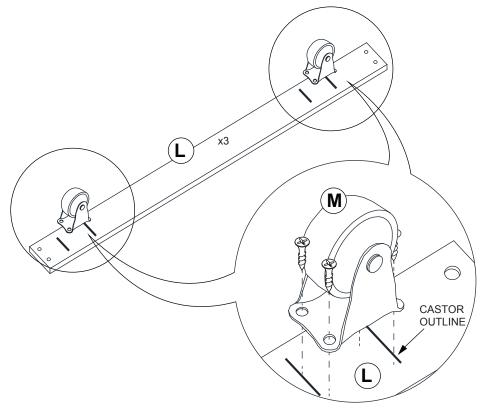
STEP 6



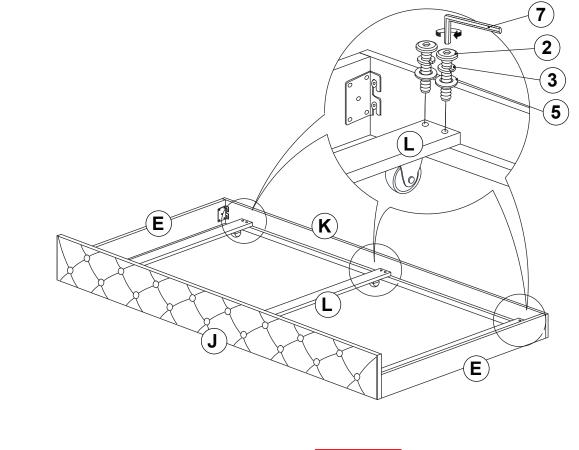


ASSEMBLY INSTRUCTIONS





STEP 8



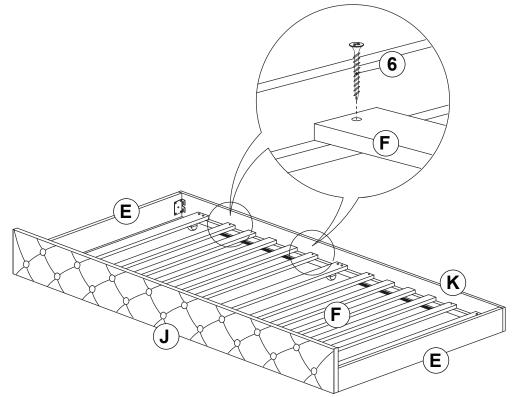
PAGE 7 OF 8

COASTERFURNITURE.COM

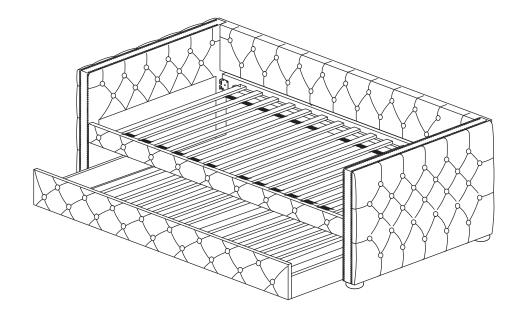


ASSEMBLY INSTRUCTIONS





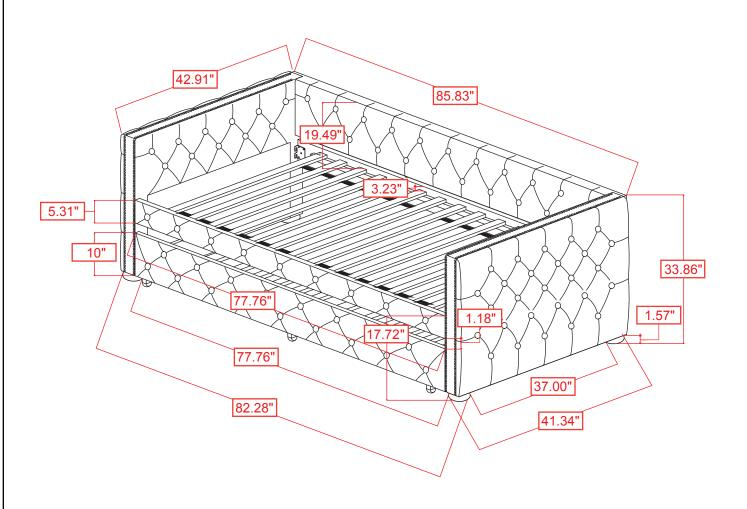
STEP 10 COMPLETE







UPPER INNER SIZE : 39.57" X 76.18" LOWER INNER SIZE : 39.57" X 75.39"



Note: Dimension tolerance ±5%