


# ASSEMBLY INSTRUCTIONS COASTER FINE FURNITURE



## 506772 LOVESEAT

### ITEM: 506772

#### **ASSEMBLY INSTRUCTIONS**



#### **ASSEMBLY TIPS:**

- 1. Remove hardware from box and sort by size.
- 2. Please check to see that all hardware and parts are present prior to start of assembly.
- 3. Please follow attached instructions in the same sequence as numbered to assure fast & easy assembly.

#### WARNING!



- 1. Don't attempt to repair or modify parts that are broken or defective. Please contact the store immediately.
- 2. This product is for home use only and not intended for commercial establishments.



ASSEMBLY TIME 8 MINUTES

#### **PARTS IDENTIFICATION**

	PART NAME	FIGURE	QUANTITY
A	LOVESEAT		1PC
В	ARM PILLOW		2PCS
С	BACK CUSHION		2PCS
D	SEAT CUSHION		2PCS
Е	LEG		4PCS

www.coastercompany.com

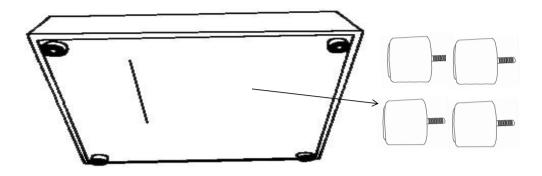
**PAGE 2 OF** 4

## ITEM: 506772

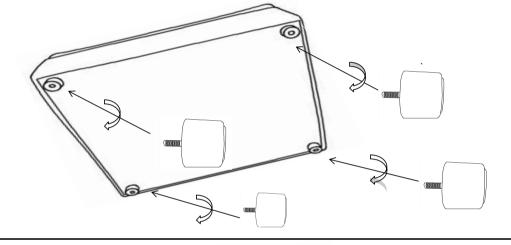
## ASSEMBLY INSTRUCTIONS










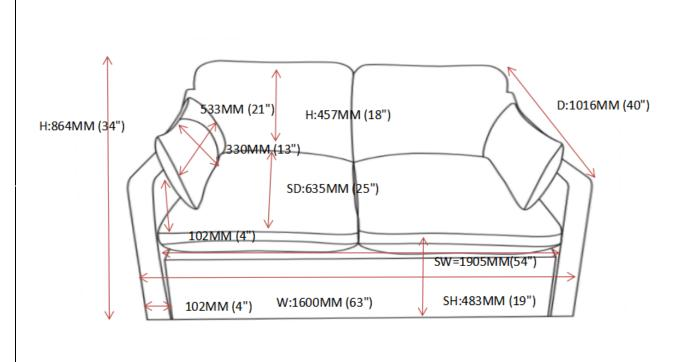


STEP 3



www.coastercompany.com

**PAGE 3 OF** 4



Note: Dimension tolerance ±5%