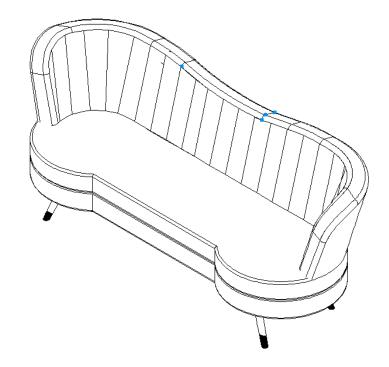


ASSEMBLY INSTRUCTIONS COASTER FINE FURNITURE



Fine Furniture for every stage of life

506865 Love Seat

ITEM:506865

ASSEMBLY INSTRUCTIONS

ASSEMBLY TIPS:

1. Remove hardware from box and sort by size.

Please check to see that all hardware and parts are present prior to start of assembly.
Please follow attached instructions in the same sequence as numbered to assure fast & easy assembly.

- 1. Don't attempt to repair or modify parts that are broken or defective. Please contact the store immediately.
- 2. This product is for home use only and not intended for commercial establishments.

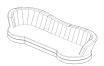


ASSEMBLY TIME

30 MINUTES

PARTS IDENTIFICATION

Α Loveseat



1PC

В

Leg



4 PCS

HARDWARE IDENTIFICATION

BOLT (M6X25MM)



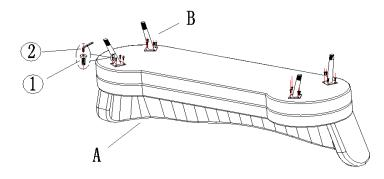
16PCS

ALLEN WRENCH (4#)

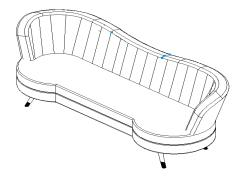


1PCS

STEP 1



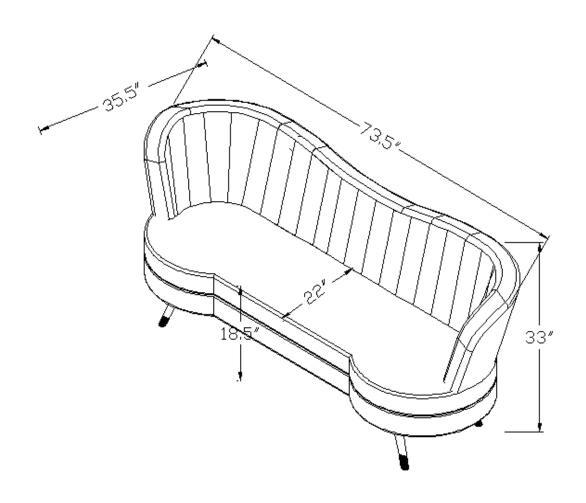
STEP 2



ITEM:506865



ASSEMBLY INSTRUCTIONS PRODUCT DIMENSION



Note: Dimension tolerance ±5%