

# ASSEMBLY INSTRUCTIONS COASTER FINE FURNITURE



Fine Furniture for every stage of life

708538 COFFEE TABLE

# ITEM: 708538 (B1-B3)



#### **ASSEMBLY INSTRUCTIONS**

#### **ASSEMBLY TIPS:**

- 1. Remove hardware from box and sort by size.
- 2. Please check to see that all hardware and parts are present prior to start of assembly.
- 3. Please follow attached instructions in the same sequence as numbered to assure fast & easy assembly.



#### **WARNING!**

- 1. Don't attempt to repair or modify parts that are broken or defective. Please contact the store immediately.
- 2. This product is for home use only and not intended for commercial establishments.



ASSEMBLY TIME

10 MINUTES

## PARTS IDENTIFICATION

**B1 (BOX 1)** 

**B3 (BOX 3)** 

A TOP



1PCS

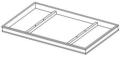
D LEG FRAME



2PCS

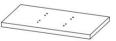
**B2 ( BOX 2)** 

B TOP FRAME



1PCS

C BASE



1PCS

#### NOTE:

Phillips head screw driver is required in the assembly process; however, manufacturer does not provide this item.

## ITEM:708538 (B1-B3)

#### **ASSEMBLY INSTRUCTIONS**



#### **ASSEMBLY TIPS:**

- 1. Remove hardware from box and sort by size.
- 2. Please check to see that all hardware and parts are present prior to start of assembly.
- 3. Please follow attached instructions in the same sequence as numbered to assure fast & easy assembly.



#### **WARNING!**

- 1. Don't attempt to repair or modify parts that are broken or defective. Please contact the store immediately.
- 2. This product is for home use only and not intended for commercial establishments.

## **HARDWARE IDENTIFICATION**

#### Z-B3 (BOX 3) - HARDWARE PACK IS LOCATED IN 708538 (B3)

1	ALLEN WRENCH	-	1PCS
2	SHORT BOLT (M8*50mm)	0	12PCS
3	FLAT WASHER D20*2	0	12PCS
4	FRAME REST		8PCS

Hardware pack is located in 708538 B3

#### NOTE:

Phillips head screw driver is required in the assembly process; however, manufacturer does not provide this item.

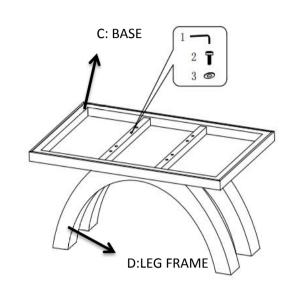
PAGE 3 OF 5

COASTERFURNITURE.COM



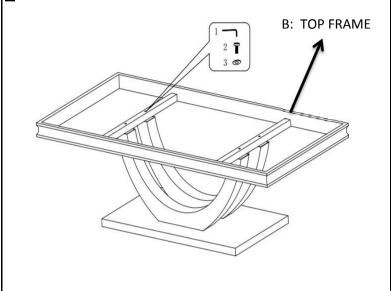
### **ASSEMBLY INSTRUCTIONS**

# STEP 1

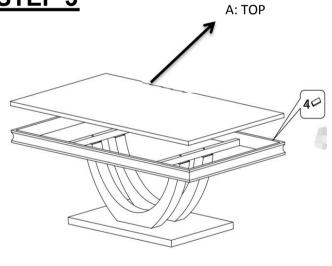




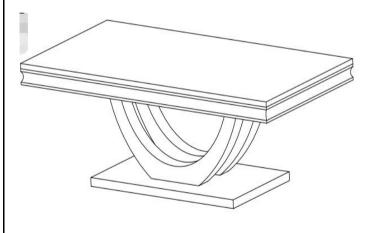
STEP 2



# STEP 3



# STEP 4

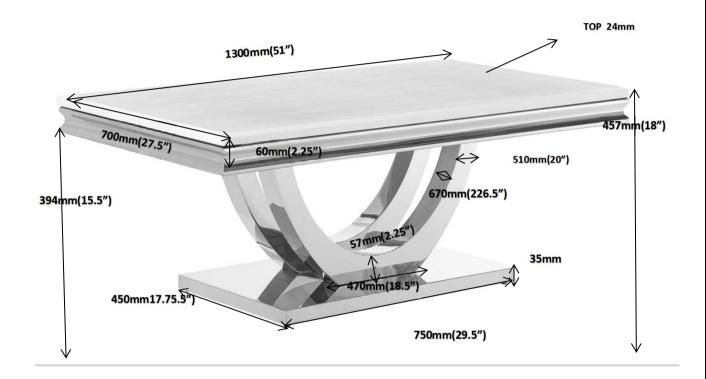


PAGE 4 OF 5



# ITEM:708538 (B1-B3)





**Note: Dimension tolerance ±5%**