

ASSEMBLY INSTRUCTIONS COASTER FINE FURNITURE



Fine Furniture for every stage of life

3315 ACCENT TABLE

REVISION 0 : 02/02/2018 REVISION 1 : 07/23/2019 REVISION 2 : 08/11/2022 PAGE 1 OF 4

COASTERFURNITURE.COM

ITEM:3315



ASSEMBLY INSTRUCTIONS

ASSEMBLY TIPS:

- 1. Remove hardware from box and sort by size.
- 2. Please check to see that all hardware and parts are present prior to start of assembly.
- 3. Please follow attached instructions in the same sequence as numbered to assure fast & easy assembly.



WARNING

- 1. Don't attempt to repair or modify parts that are broken or defective. Please contact the store immediately.
- 2. This product is for home use only and not intended for commercial establishments.

ASSEMBLY TIME

10 MINUTES

PARTS IDENTIFICATION

A	ТОР	1PC
В	LEG	6PCS
С	BASE	1PC

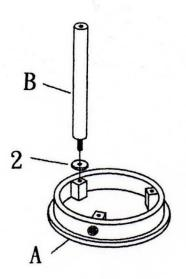
HARDWARE IDENTIFICATION

1	BOLT (6.35 x38mm RBW)	3PCS
2	RING (34mm GD)	9PCS
3	FEET (32mm)	3PCS

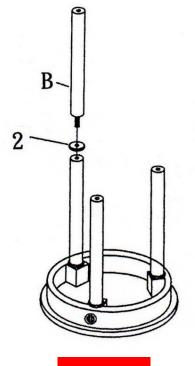
ITEM:3315



ASSEMBLY INSTRUCTIONS STEP 1



STEP 2



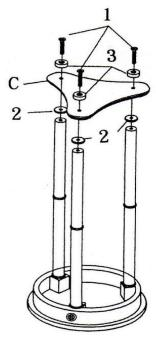
PAGE 3 OF 4

COASTERFURNITURE.COM

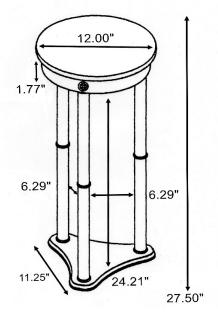
ITEM:3315



ASSEMBLY INSTRUCTIONS STEP 3



STEP 4 COMPLETE



Note: Dimension tolerance ±5%

PAGE 4 OF 4

COASTERFURNITURE.COM