


ASSEMBLY INSTRUCTIONS COASTER FINE FURNITURE



Fine Furniture for every stage of life

909474 **Accent Chair**

REVISION 0: 05/28/2021 REVISION 1: 07/18/2022

PAGE 1 OF 3

COASTERFURNITURE.COM



ASSEMBLY INSTRUCTIONS

ASSEMBLY TIPS:

- 1. Remove hardware from box and sort by size.
- 2. Please check to see that all hardware and parts are present prior start of assembly.
- 3. Please follow attached instructions in the same sequence as numbered to assure fast & easy assembly.

WARNING!

- 1. Don't attempt to repair or modify parts that are broken or defective. Please contact the store immediately.
- 2. This product is for home use only and not intended for commercial establishment.

ASSEMBLY TIME

10 MINUTES

PARTS IDENTIFICATION

ZHARDWARE IDENTIFICATION

A CHAIR



1PC

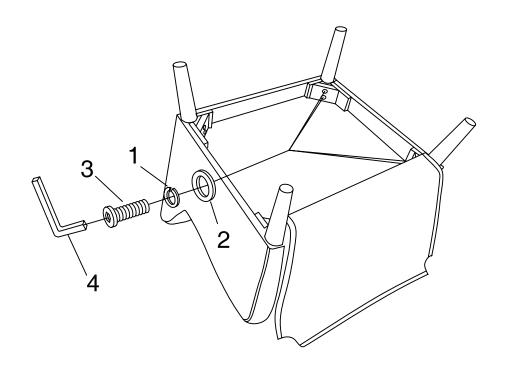
B LEG



4PCS

NO	DESCRIPTION	FIGURE	Q' TY
1	ØLOCK WASHER 5/16"	0	8PCS
2	ØFLAT WASHER 5/16"	0	8PCS
3	ØBOLT 5/16X2-1/4"		8PCS
4	ØALLEN KEY 5mm		1PC

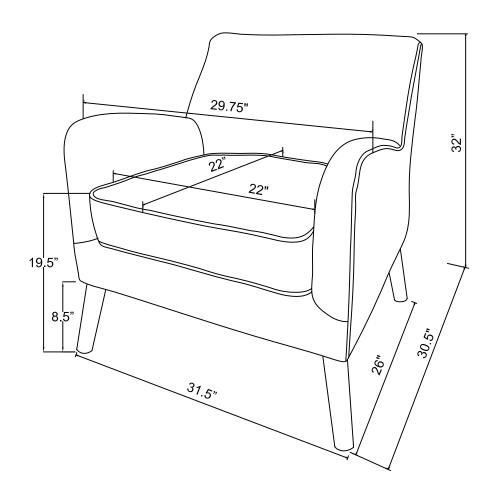
STEP: 1



ITEM:909474

ASSEMBLY INSTRUCTIONS





Note: Dimension tolerance ±5%