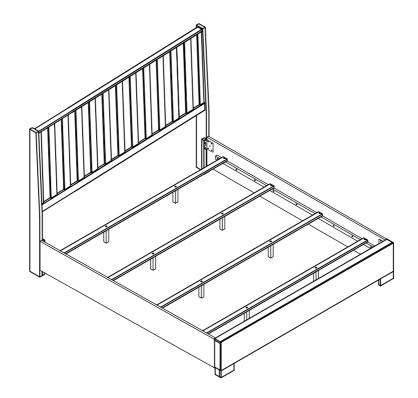


# ASSEMBLY INSTRUCTIONS COASTER FINE FURNITURE



Fine Furniture for every stage of life

224341KE (B1&B2) Eastern King Bed

REVISION 0: 01/19/2022

COASTERFURNITURE.COM

# COASTER

COASTERFURNITURE.COM

### **ASSEMBLY INSTRUCTIONS**

#### **ASSEMBLY TIPS:**

- 1. Remove hardware from box and sort by size.
- 2 . Please check to see that all hardware and parts are present prior to start of assembly.
- 3 . Please follow attached instructions in the same sequence as numbered to assure fast & easy assembly.

## M

#### **WARNING!**

- 1 . Don't attempt to repair or modify parts that are broken or defective. Please contact the store immediately.
- 2. This product is for home use only and not intended for commercial establishment.

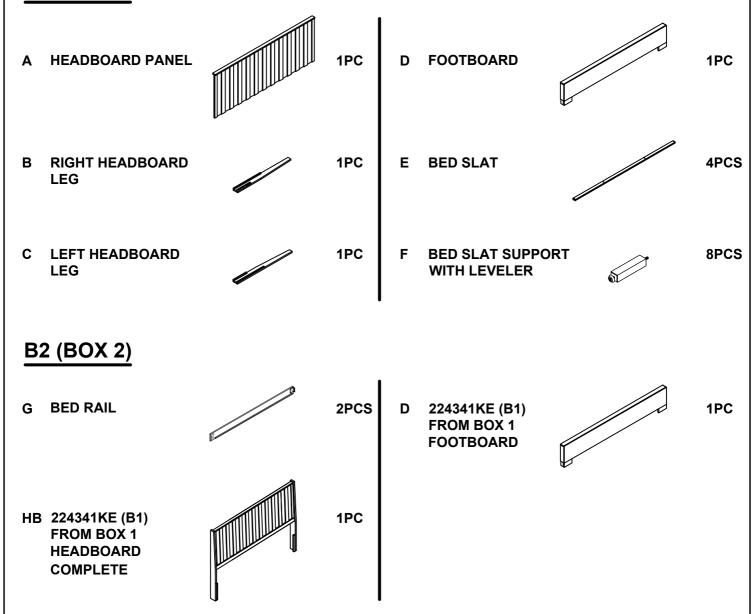


ASSEMBLY TIME

20 MINUTES

### PARTS IDENTIFICATION

### **B1 (BOX 1)**



PAGE 2 OF 5

# COASTER

### **ASSEMBLY INSTRUCTIONS**

#### **ASSEMBLY TIPS:**

- 1 . Remove hardware from box and sort by size.
- 2 . Please check to see that all hardware and parts are present prior to start of assembly.
- 3. Please follow attached instructions in the same sequence as numbered to assure fast & easy assembly.



#### **WARNING!**

- 1 . Don't attempt to repair or modify parts that are broken or defective. Please contact the store immediately.
- 2. This product is for home use only and not intended for commercial establishment.



ASSEMBLY TIME

20 MINUTES

### HARDWARE IDENTIFICATION

### Z-B1 (BOX1) - HARDWARE PACK IS LOCATED IN 224341KE (B1)

1	WOOD DOWEL (M10 x 30mm)		4PCS	5 FLAT HEAD SCREW (M4 x 32mm - RBW)	8PCS
2	BOLT (M6 x 35mm - BLK)		6PCS	6 SMALL ALLEN WRENCH (M4 x 100mm - BLK)	1PC
3	LOCK WASHER (1/4" - BLK)		6PCS	7 BIG ALLEN WRENCH (M5 x 65mm - BLK)	1PC
4	FLAT WASHER (1/4" x20mm - BLK)	0	6PCS		

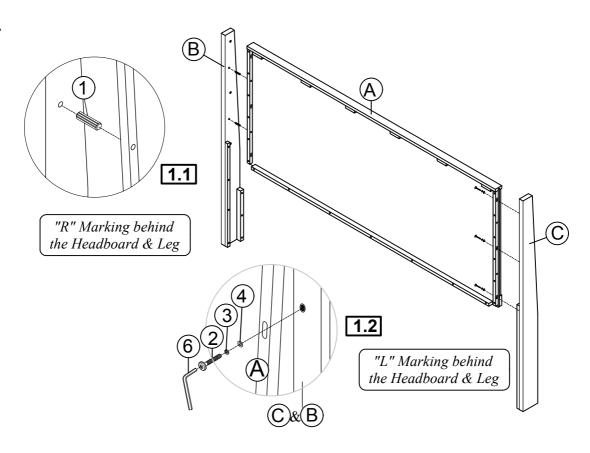
#### NOTE:

Philips head screw driver in the assembly process; however, manufacturer does not provide the item

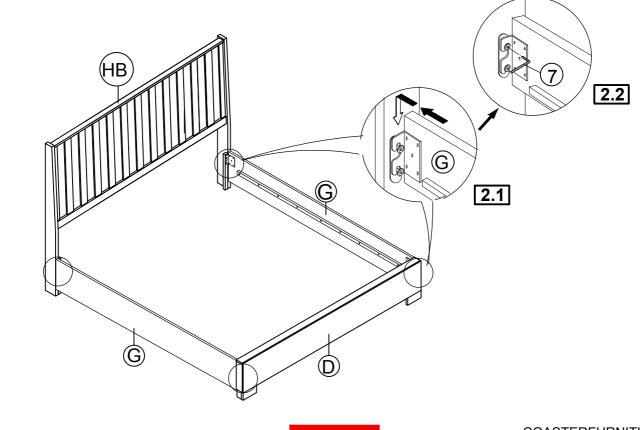
# ITEM: 224341KE (B1&B2) ASSEMBLY INSTRUCTIONS



## STEP 1



## STEP 2



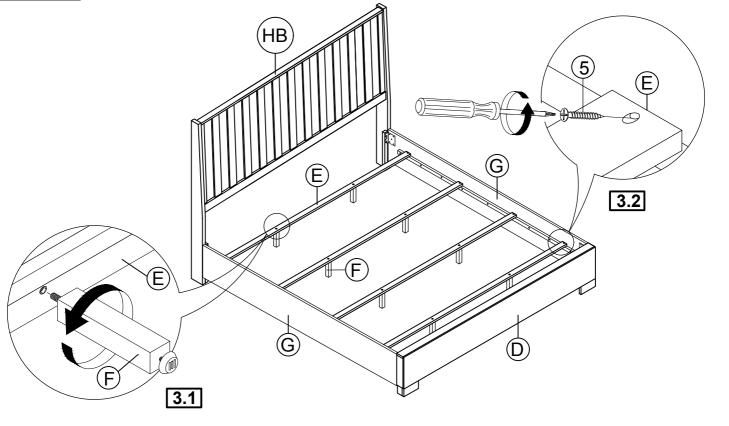
PAGE 4 OF 5

COASTERFURNITURE.COM

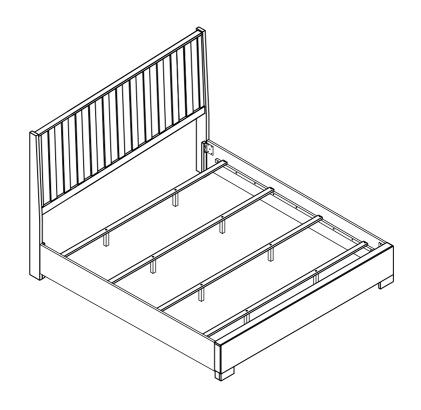


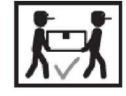
## **ASSEMBLY INSTRUCTIONS**

## STEP 3



## STEP 4 COMPLETE



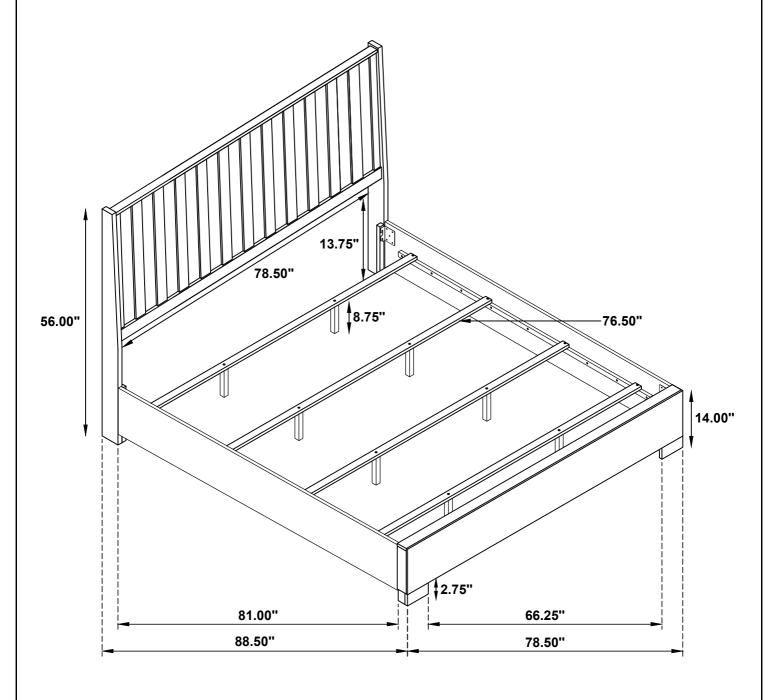


COASTERFURNITURE.COM

PAGE 5 OF 5



Inner Size: 76.50"W X 81.00"D



Note: Dimension tolerance ±5%