

ASSEMBLY INSTRUCTIONS COASTER FINE FURNITURE



Fine Furniture for every stage of life

SOFA TABLE

REVISION 0:09/12/2017 REVISION 1:11/11/2022

PAGE 1 OF 4

COASTERFURNITURE.COM

ITEM:720499 ASSEMBLY INSTRUCTIONS



ASSEMBLY TIPS:

- 1. Remove hardware from box and sort by size.
- 2. Please check to see that all hardware and parts are present prior to start of assembly.
- 3. Please follow attached instructions in the same sequence as numbered to assure fast & easy assembly.



WARNING!

- 1. Don't attempt to repair or modify parts that are broken or defective. Please contact the store immediately.
- 2. This product is for home use only and not intended for commercial establishments.

ASSEMBLY TIME 40 MINUTES

PARTS IDENTIFICATION

Α	TOP GLASS	1PC
В	SIDE FRAME	2PCS
С	FRONT AND BACK FRAME	2PCS

HARDWARE IDENTIFICATION

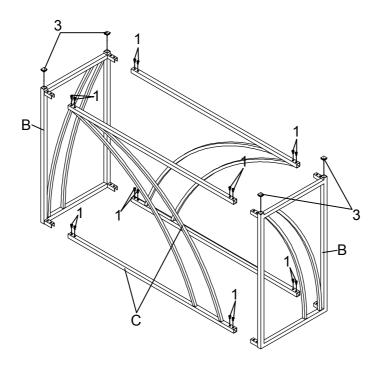
1	BOLT (1/4" x 12mm SR)	I	16PCS	4 SMALL SUCTION C (Ø12mm)	UP 😊	2PCS	
2	SUCTION CUP (8mm)		4PCS	5 ALLEN WRENCH (4mm)		1PC	
3	CAP (20 x 20mm BLK)		4PCS				
PAGE 2 OF 4 COASTERFURNITURE.COM							

ITEM:720499 ASSEMBLY INSTRUCTIONS

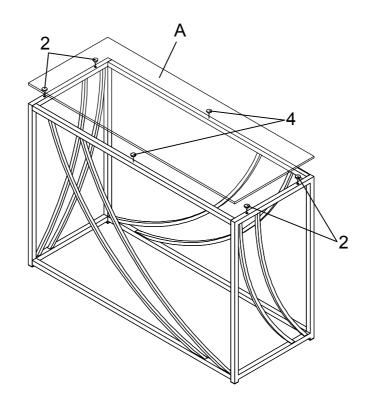


STEP 1

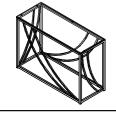
Do not tighten until each step is completed or instructed.



STEP 2



COMPLETE



PAGE 3 OF 4

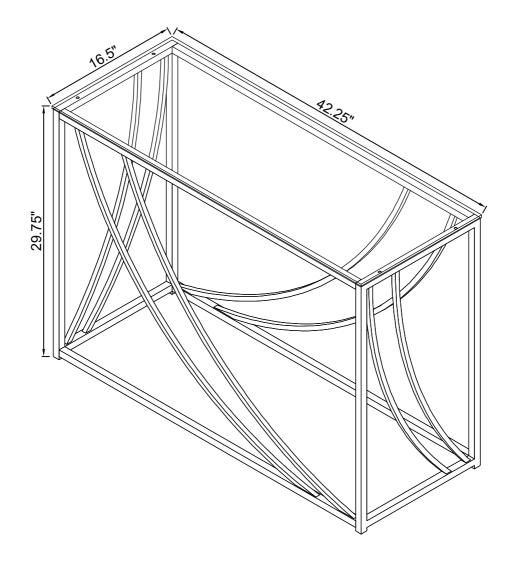
COASTERFURNITURE.COM

ITEM:720499 ASSEMBLY INSTRUCTIONS



Product Size :1073 X 419 X 755 H (MM)

Product Size : $42\frac{1}{4}$ " X $16\frac{1}{2}$ " X $29\frac{3}{4}$ "



Note: Dimension tolerance ±5%