

## ASSEMBLY INSTRUCTIONS COASTER FINE FURNITURE



Fine Furniture for every stage of life

703739 SOFA TABLE

REVISION 0: 09/27/2017

PAGE 1 OF 4

COASTERFURNITURE.COM

# ITEM:703739 ASSEMBLY INSTRUCTIONS



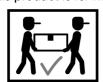
### **ASSEMBLY TIPS:**

- 1. Remove hardware from box and sort by size.
- 2. Please check to see that all hardware and parts are present prior to start of assembly.
- 3. Please follow attached instructions in the same sequence as numbered to assure fast & easy assembly.



#### WARNING!

- 1. Don't attempt to repair or modify parts that are broken or defective. Please contact the store immediately.
- 2. This product is for home use only and not intended for commercial establishments.



ASSEMBLY TIME 30 MINUTES

### PARTS IDENTIFICATION

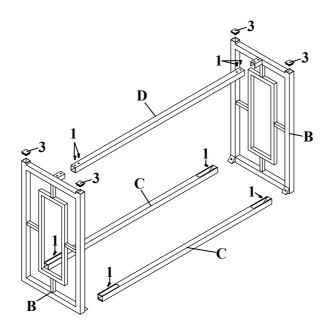
**TOP GLASS** 1PC SIDE FRAME В 2PCS TOP CROSSBAR C 2PCS **BOTTOM CROSSBAR** 1PC D HARDWARE IDENTIFICATION **BOLT** CAP 1 8PCS 3 4PCS (1/4" x 15mm SR) (30 x 30mm) SUCTION CUP **ALLEN WRENCH** 2 6PCS 1PC (9mm) (4mm)

## ITEM:703739 ASSEMBLY INSTRUCTIONS

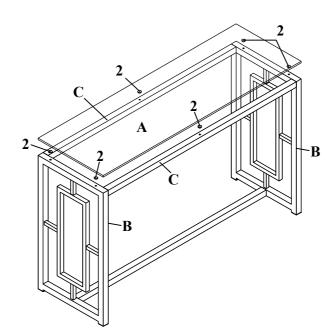


STEP 1

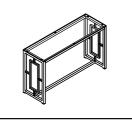
Do not tighten until each step is completed or instructed.



### STEP 2



COMPLETE



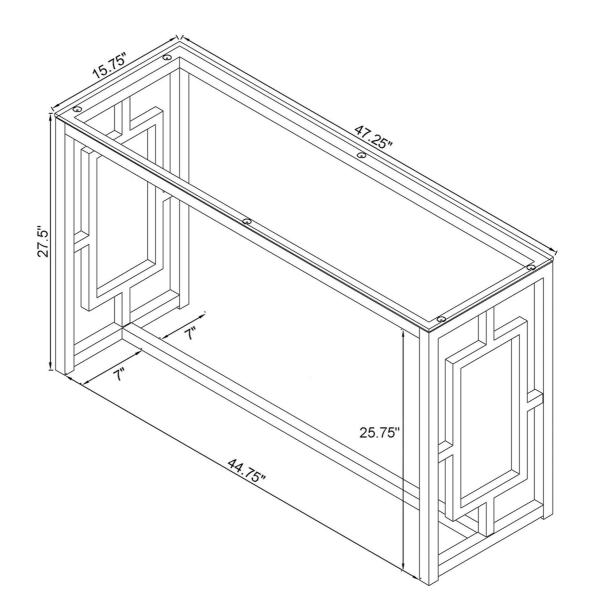


# ITEM:703739 ASSEMBLY INSTRUCTIONS



Product Size : 1200 X 400 X 699 H (MM)

Product Size : 47  $\frac{1}{4}$ " X 15  $\frac{3}{4}$ " X 27  $\frac{1}{2}$ "



Note: Dimension tolerance ±5%