

ASSEMBLY INSTRUCTIONS COASTER FINE FURNITURE



115593 DINING CHAIR

ITEM:115593

ASSEMBLY INSTRUCTIONS



ASSEMBLY TIPS:

- Remove hardware from box and sort by size.
 Please check to see that all hardware and parts are present prior to start of assembly.
 Please follow attached instructions in the same sequence as numbered to assure fast & easy assembly.

- 1. Don't attempt to repair or modify parts that are broken or defective. Please contact the store immediately.
 2. This product is for home use only and not intended for commercial establishments.

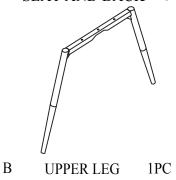
ASSEMBLY TIME 5 MINUTES



A SEAT AND BACK 1PC





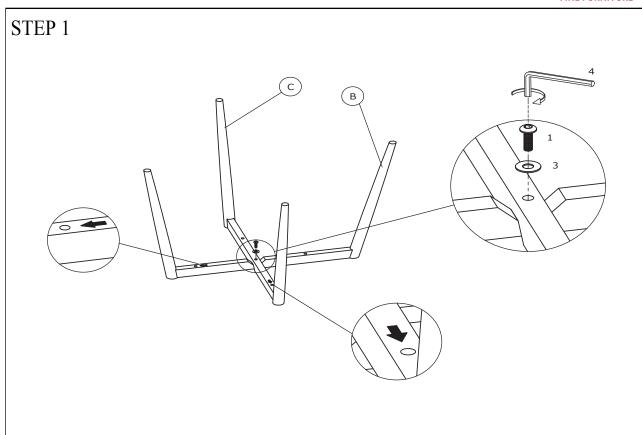


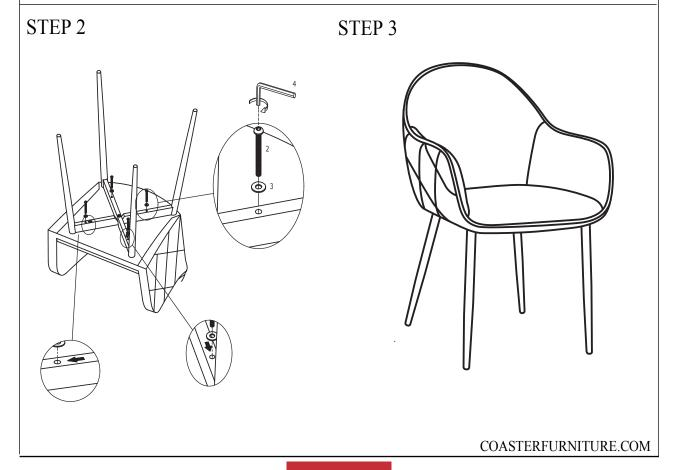
HARDWARE IDENTIFICATION			
Z	HARDWARE NAME	FIGURE	QTY
1	BOLT	● M6*2	1PCS
2	BOLT	₩ M6*4	o 4PCS
3	FLAT WASHER		5PCS
4	ALLEN WRENCH	M5	1PC

ITEM:115593

ASSEMBLY INSTRUCTIONS







ITEM:115593

ASSEMBLY INSTRUCTIONS



