

ASSEMBLY INSTRUCTIONS COASTER FINE FURNITURE



Fine Furniture for every stage of life

223281Q (B1-B3) Queen Bed

REVISION 0: 01/08/2020 REVISION 1: 12/28/2020

PAGE 1 OF 5

COASTERFURNITURE.COM



ASSEMBLY INSTRUCTIONS


ASSEMBLY TIPS:

- 1. Remove hardware from box and sort by size.
- 2. Please check to see that all hardware and parts are present prior to start of assembly.
- 3. Please follow attached instructions in the same sequence as numbered to assure fast & easy assembly.



WARNING!

- 1. Don't attempt to repair or modify parts that are broken or defective. Please contact the store immediately.
- 2. This product is for home use only and not intended for commercial establishments.



ASSEMBLY TIME

25 MINUTES

PARTS IDENTIFICATION

B1 (BOX 1)

Α	HEADBOARD PANEL		1PC	
В	LEFT HEADBOARD LEG (WITH "L" LABEL)		1PC	
С	RIGHT HEADBOARD LEG (WITH "R" LABEL)		1PC	
D	HEADBOARD BOTTOM RAIL		1PC	
B2 (BOX 2)				
E	FOOTBOARD		1PC	
F	BED SLAT		4PCS	
G	BED SLAT SUPPORT WITH LEVELER		4PCS	
B3 (BOX 3)				
н	BED RAIL		2PCS	
НВ	223281Q (B1) FROM BOX 1 HEADBOARD COMPLETE		1PC	
	READBOARD COMPLETE			
E	223281Q (B2) FROM BOX 2 FOOTBOARD		1PC	



ASSEMBLY INSTRUCTIONS

ASSEMBLY TIPS:

- 1. Remove hardware from box and sort by size.
- 2. Please check to see that all hardware and parts are present prior to start of assembly.
- 3. Please follow attached instructions in the same sequence as numbered to assure fast & easy assembly.



WARNING!

- 1. Don't attempt to repair or modify parts that are broken or defective. Please contact the store immediately.
- 2. This product is for home use only and not intended for commercial establishments.

HARDWARE IDENTIFICATION

Z-B1 (BOX 1) - HARDWARE PACK IS LOCATED IN 223281Q (B1)

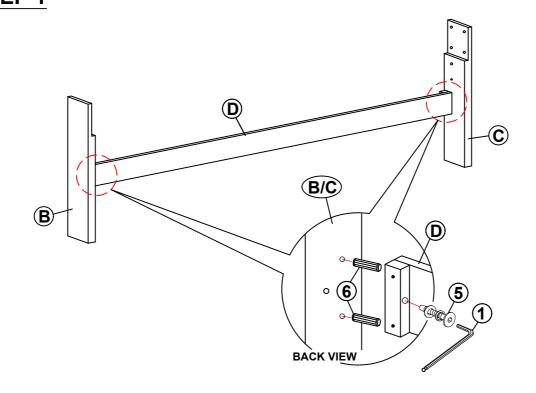
1	SMALL ALLEN WRENCH (M4 x 110mm - BLK)		1PC
2	BIG ALLEN WRENCH (M5 - SR)		1PC
3	SHORT BOLT WITH WASHER (M8 x 20mm-BLK)	(M)	8PCS
4	MEDIUM BOLT WITH WASHER (M6 x 40mm-BLK)	900	8PCS
5	LONG BOLT WITH WASHER (M6 x 60mm-BLK)	9000000	2PCS
6	WOOD DOWEL (M8 x 30mm - BLK)		8PCS
7	FLAT HEAD SCREW (#8 x 28mm - BLK)	& Turney	8PCS

NOTE:

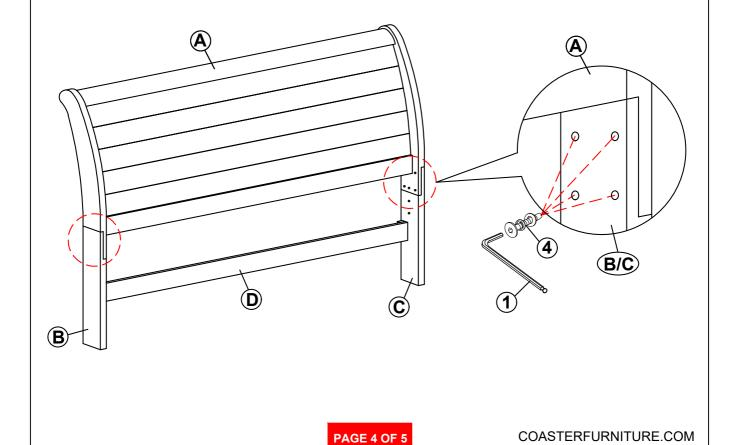
Phillips head screw driver is required in the assembly process; however, manufacturer does not provide this item.

COASTER

ASSEMBLY INSTRUCTIONS STEP 1

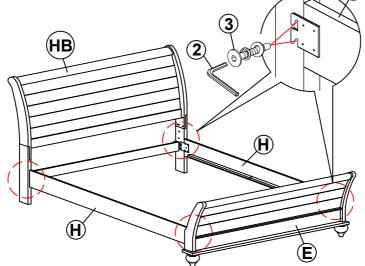


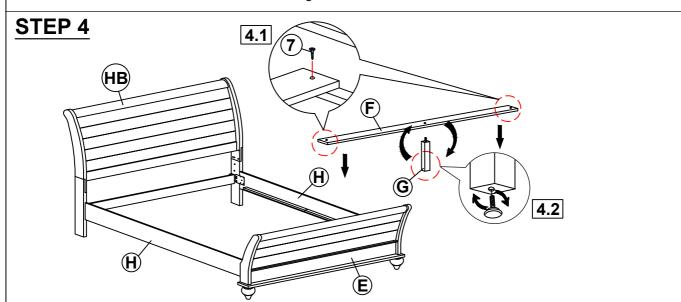
STEP 2



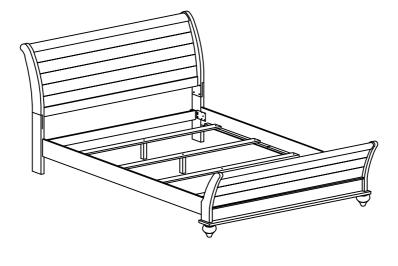


ASSEMBLY INSTRUCTIONS STEP 3





STEP 5 COMPLETE



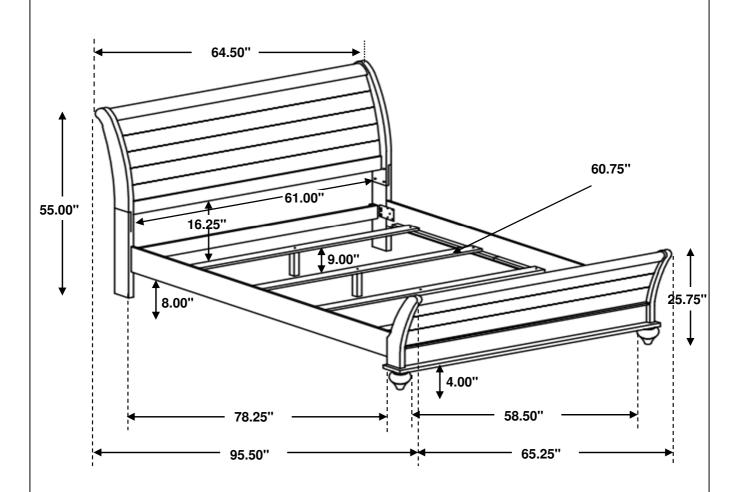
凉

PAGE 5 OF 5

COASTERFURNITURE.COM



Inner Size: 61.00"W X 81.00"D



Note: Dimension tolerance ±5%

COASTERFURNITURE.COM