

ASSEMBLY INSTRUCTIONS

COASTER FINE FURNITURE



Fine Furniture for every stage of life

SOFA TABLE

951051

REVISION 0: 11/07/2019 REVISION 1: 5/07/2020 REVISION 2: 4/03/2023

PAGE 1 OF 4

COASTERFURNITURE.COM

ITEM: 951051

ASSEMBLY INSTRUCTIONS



ASSEMBLY TIPS:

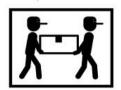
- 1.Remove hardware from box and sort by size.
- 2.Please check to see that all hardware and parts are present prior to start of assembly.
- 3.Please follow attached instruction in the same sequence as numbered to assure fast & easy assembly.



WARNING!

1.Don't attempt to repair or modify parts that are broken or defective. Please contact the store

2. This product is for home use only and not intended for commercial establishment.



ASSEMBLY TIME

10 MINUTES

PARTS IDENTIFICATION Z-HARDWARE

B1: TOP A	MIRROR CABINET 1PC	1	BOLT 8x35MM	4PCS
B2: BASE	LEG 1PC	2	WASHER Φ20x2MM	4PCS
		3	ALLEN KEY 30x80MM	1PC

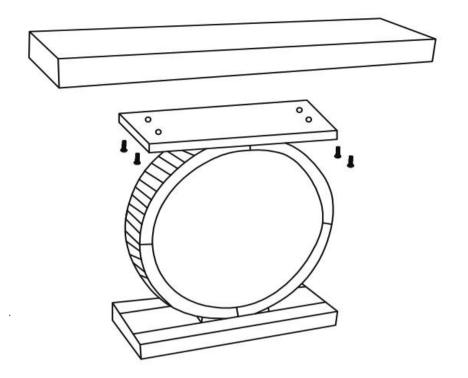
HARDWARE PACK IS LOCATED IN 951051 (B1)

ITEM: 951051

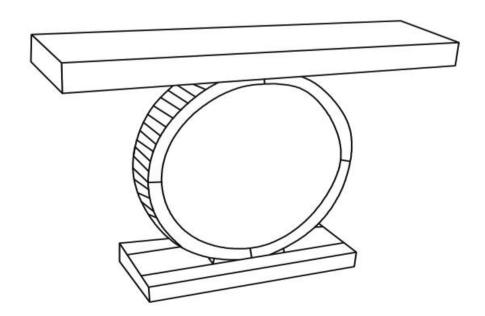
ASSEMBLY INSTRUCTIONS

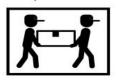
STEP 1





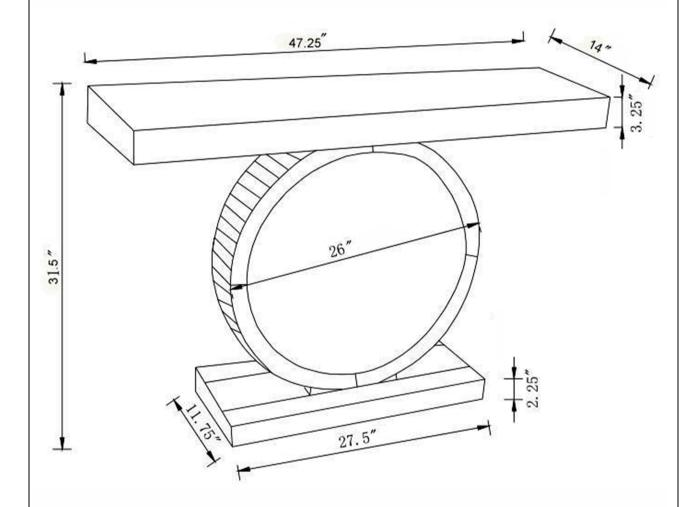
STEP 2

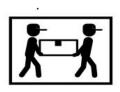




ITEM: 951051







COASTERFURNITURE.COM

Note:Dimension tolerance $\pm 5\%$

PAGE 4 OF 4