

# ASSEMBLY INSTRUCTIONS COASTER FINE FURNITURE



Fine Furniture for every stage of life

224491KE(B1-B3) Eastern King Bed

REVISION 0:04/25/2023

PAGE 1 OF 6

COASTERFURNITURE.COM

# ITEM: 224491KE (B1-B3)

### **ASSEMBLY INSTRUCTIONS**

1. Remove hardware from box and sort by size.

### **ASSEMBLY TIPS:**

- COASTER
- 2. Please check to see that all hardware and parts are present prior to start of assembly.
- 3. Please follow attached instructions in the same sequence as numbered to assure fast & easy assembly.



### **WARNING!**

- 1. Don't attempt to repair or modify parts that are broken or defective. Please contact the store immediately.
- 2. This product is for home use only and not intended for commercial establishments.



ASSEMBLY TIME

30 MINUTES

### PARTS IDENTIFICATION

PARTS IDENTIFICATION							
B1 (BOX 1)							
A HE	EADBOARD PANEL		1PC	В	HEADBOARD BOTTO RAIL	M	1PC
C HEA	RIGHT ADBOARD LEG		1PC	D	LEFT HEADBOARD LEG		1PC
B2 (BOX 2)							
E F	OOTBOARD		1PC	F	RIGHT FOOTBOARD LEG		1PC
G FO	LEFT OOTBOARD LEG		1PC				
B3 (BOX 3)							
н	BED RAIL		2PCS	I	BED SLAT SUPPORT WITH LEVELER		8PCS
J E	BED SLAT		4PCS				
HB H	24491KE (B1) FROM BOX 1 HEADBOARD COMPLETE		1PC	FB	224491KE(B2) FROM BOX 2 FOOTBOARD COMPLETE		1PC

### NOTE:

Phillips head screw driver is required in the assembly process; however, manufacturer does not provide this item.

## ITEM: 224491KE (B1-B3)

### ASSEMBLY INSTRUCTIONS

### **ASSEMBLY TIPS:**



- 1. Remove hardware from box and sort by size.
- 2. Please check to see that all hardware and parts are present prior to start of assembly.
- 3. Please follow attached instructions in the same sequence as numbered to assure fast & easy assembly.



### WARNING

- 1. Don't attempt to repair or modify parts that are broken or defective. Please contact the store immediately.
- 2. This product is for home use only and not intended for commercial establishments.

### HARDWARE IDENTIFICATION

4

6

8

10

12

### Z-B1 (BOX 1) - HARDWARE PACK IS LOCATED IN 224491KE (B1)

- 1 BOLT (Ø5/16" x 50MM- RBW)
- 10PCS
- LOCK WASHER (Ø5/16" - RBW)



10PCS

- 3 FLAT WASHER (Ø5/16" - RBW)
- 10PCS
- ALLEN WRENCH (4MM x 59MM - RBW)

1PC

### Z-B2 (BOX 2) - HARDWARE PACK IS LOCATED IN 224491KE (B2)

- 5 BOLT (Ø5/16" x 20MM- RBW)
- 4PCS
- LOCK WASHER (Ø5/16" - RBW)

4PCS

- 7 FLAT WASHER (Ø5/16" RBW)
- 4PCS
- ALLEN WRENCH (4MM x 59MM - RBW)

1PC

### Z-B3 (BOX 3) - HARDWARE PACK IS LOCATED IN 224491KE (B3)

- 9 BOLT (Ø5/16" x 20MM- RBW)
- 8PCS
- LOCK WASHER (Ø5/16" - RBW)



8PCS

- 11 FLAT WASHER (Ø5/16" - RBW)
- 8PCS
- ALLEN WRENCH (4MM x 59MM - RBW)
- 1PC

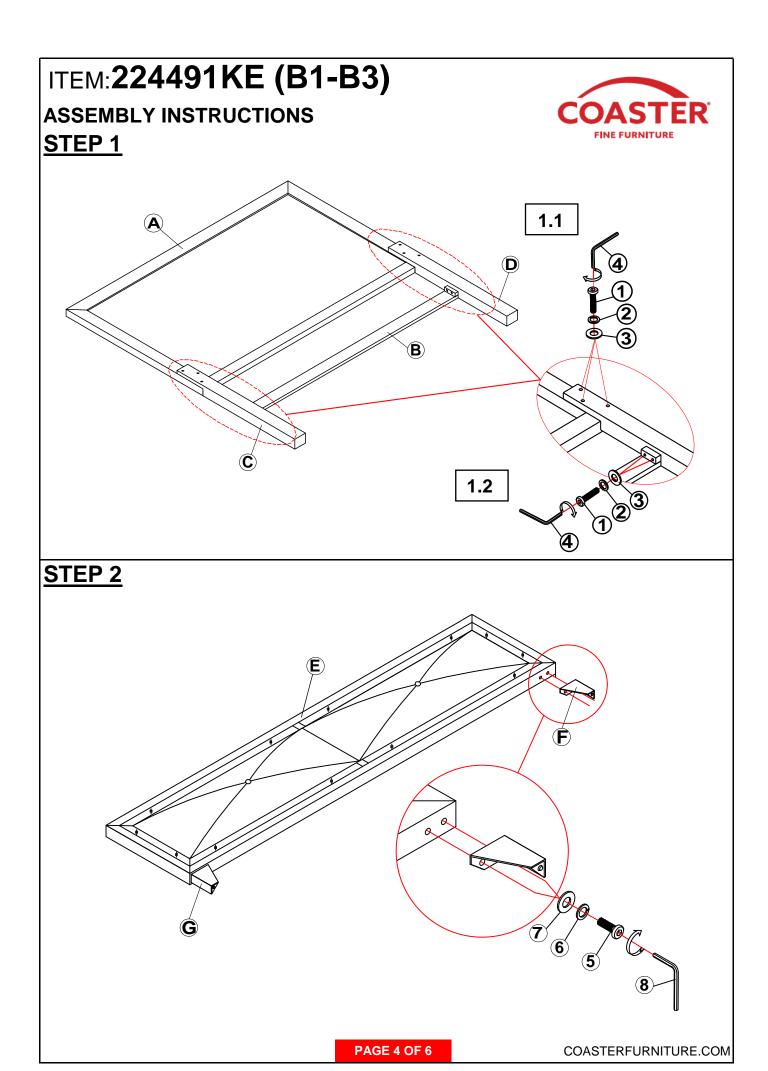
13 FLAT HEAD SCREW (Ø4 x 30MM - RBW)



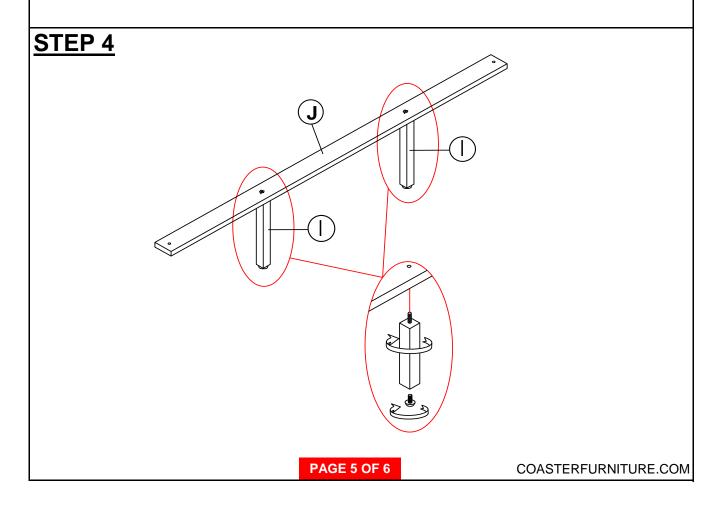
8PCS

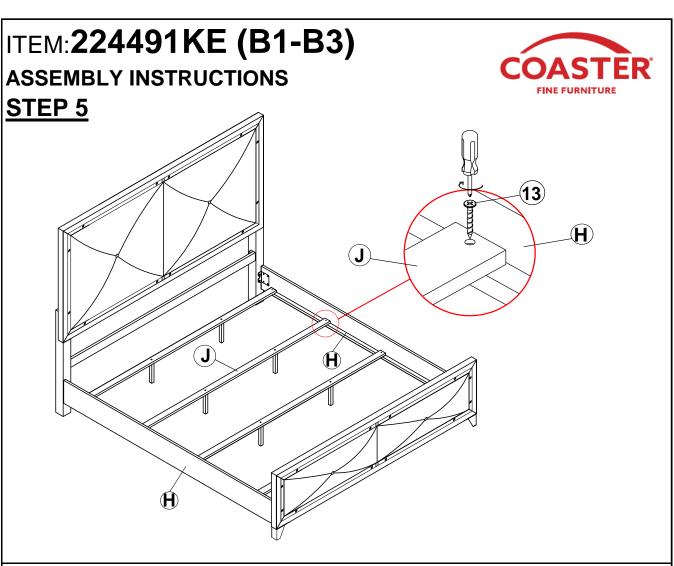
### NOTE:

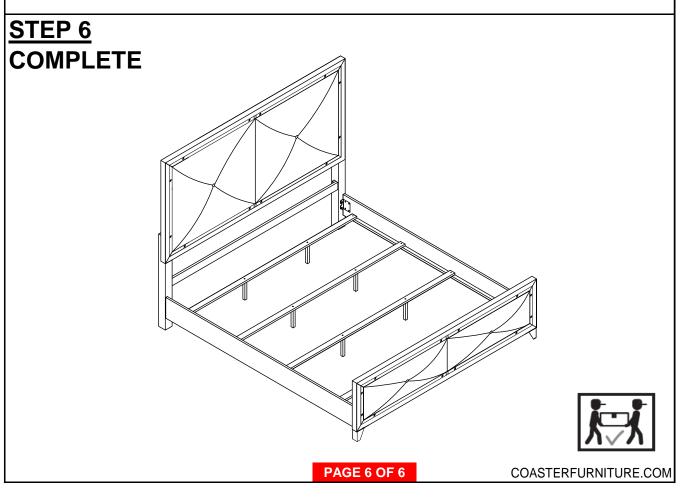
Phillips head screw driver is required in the assembly process; however, manufacturer does not provide this item.



# ASSEMBLY INSTRUCTIONS STEP 3



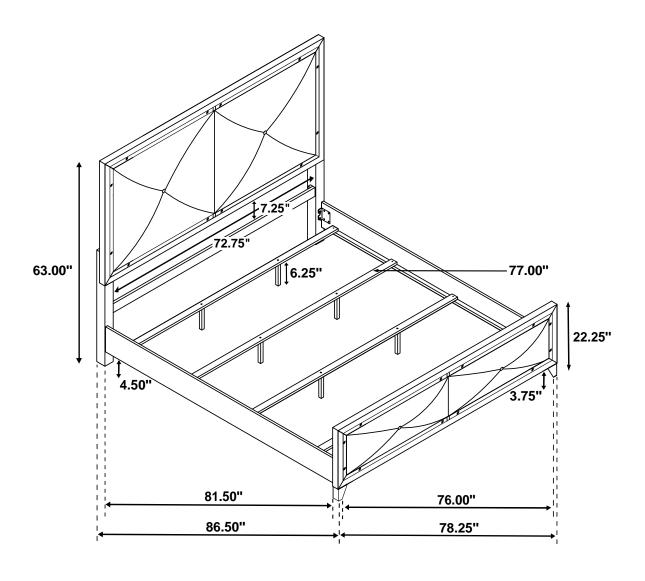




# ITEM: 224491KE (B1-B3)



Inner Size: 81.50"W X 77.00"D



Note: Dimension tolerance ±5%