

# ASSEMBLY INSTRUCTIONS COASTER FINE FURNITURE



Fine Furniture for every stage of life

123043 *Bench* 

COASTERFURNITURE.COM

## ITEM: 123043

### **ASSEMBLY INSTRUCTIONS**



#### **ASSEMBLY TIPS:**

- 1. Remove hardware from box and sort by size.
- 2. Please check to see that all hardware and parts are present prior to start of assembly.
- 3. Please follow attached instructions in the same sequence as numbered to assure fast & easy assembly.



#### **WARNING!**

- 1. Don't attempt to repair or modify parts that are broken or defective. Please contact the store immediately.
- 2. This product is for home use only and not intended for commercial establishments.



ASSEMBLY TIME

15 MINUTES

## **PARTS IDENTIFICATION**

| Α | SEAT | 1PC  |
|---|------|------|
|   |      |      |
|   |      |      |
| В | LEG  | 4PCS |

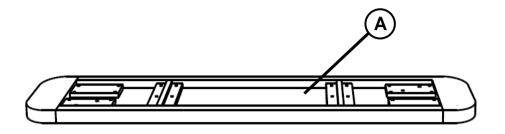
### **HARDWARE IDENTIFICATION**

| 1 | BOLT<br>(M8 x 20mm - BLK)         | 8PCS |
|---|-----------------------------------|------|
| 2 | FLAT WASHER<br>(M10 x 16mm - BLK) | 8PCS |
| 3 | ALLEN WRENCH<br>(5mm - BLK)       | 1PC  |

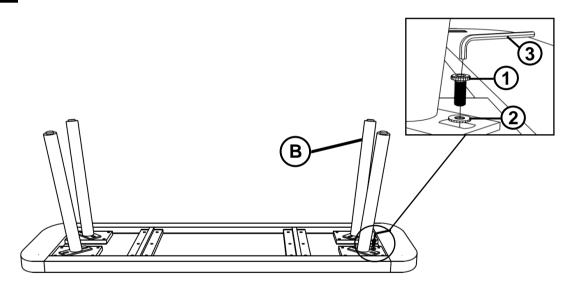
# ITEM: 123043




# ASSEMBLY INSTRUCTIONS STEP 1



# STEP 2



# STEP 3 COMPLETE

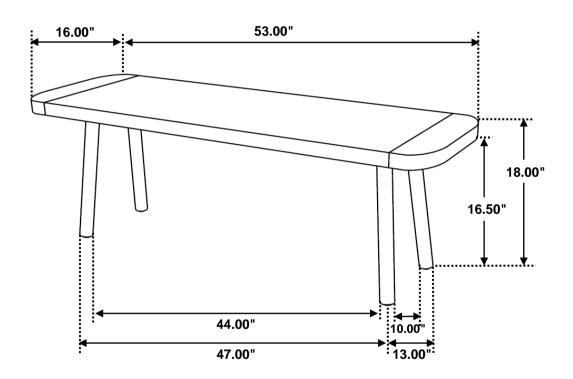


PAGE 3 OF 3



ITEM:**123043** 





Note: Dimension tolerance ±5%

**COASTERFURNITURE.COM**