



Fine Furniture for every stage of life

508683 CHAIR

REVISION 0:08/01/2018 REVISION 1:05/18/2019 REVISION 2:05/08/2020 REVISION 3:10/13/2022 REVISION 4:10/26/2023

COASTERFURNITURE.COM

ITEM:508683

ASSEMBLY INSTRUCTIONS



ASSEMBLY TIPS:

- 1.Remove hardware from box and sort by size.
- 2.Please check to see that all hardware and parts are present prior to start of assembly.
- 3.Please follow attached instructions in the same sequence as numbered to assure fast & easy assembly.



WARNING!

1.Don't attempt to repair or modify parts that are broken or defective. Please contact the store immediately.

2. This product is for home ues only and not intended for commercial establishments.





PARTS IDENTIFICATION

HARDWARE IDENTIFICATION

A	CHAIR	1PC	1	BOLT (M8 x 20MM-BLK)		8PCS
В	BACK CUSHION	1PC	2	FLAT WSAHER (M8-BLK)	0	8PCS
C	SEAT CUSHION	1PC	3	ALLEN WARENCH (6#-BLK)		1PC
D	PATTERNED PILLOW	1PC		l,		

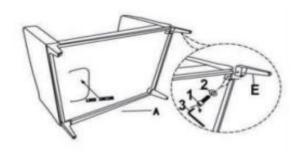
E LEGS 4 PCS

ITEM:508683

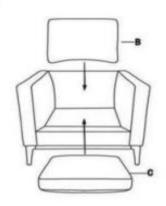


ASSEMBLY INSTRUCTIONS

STEP1



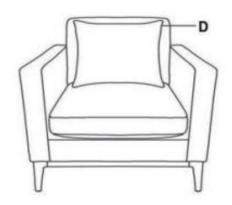
STEP2

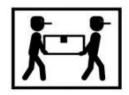


STEP3



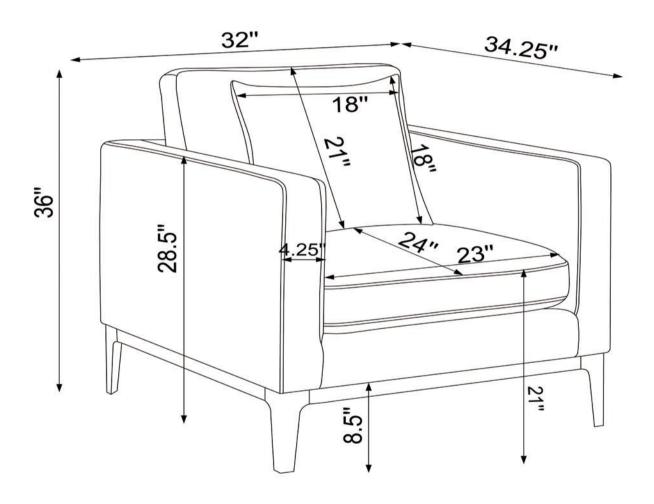
STEP4





ITEM:508683





Note: Dimension tolerance ±5%