

# ASSEMBLY INSTRUCTIONS COASTER FINE FURNITURE



Fine Furniture for every stage of life

709698 Coffee Table

REVISION 0: 12/21/2023

PAGE 1 OF 5

COASTERFURNITURE.COM

#### ITEM: 709698



#### **ASSEMBLY INSTRUCTIONS**

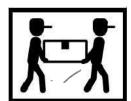
#### **ASSEMBLY TIPS:**

- 1. Remove hardware from box and sort by size.
- 2. Please check to see that all hardware and parts are present prior to start of assembly.
- 3. Please follow attached instructions in the same sequence as numbered to assure fast & easy assembly.



#### **WARNING!**

- 1. Don't attempt to repair or modify parts that are broken or defective. Please contact the store immediately.
- 2. This product is for home use only and not intended for commercial establishments.



ASSEMBLY TIME

15 MINUTES

#### **PARTS IDENTIFICATION**

Α	TOP & SHELF	2PCS
В	LEG	4PCS
С	UPPER CROSSBAR	2PCS
D	LOWER CROSSBAR	2PCS

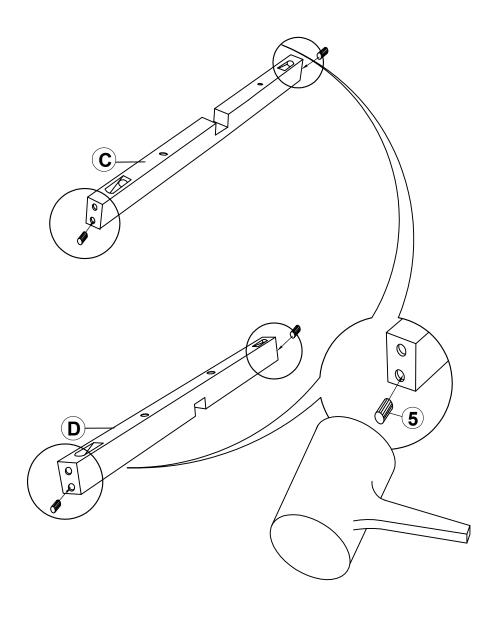
#### HARDWARE IDENTIFICATION

1	ALLEN WRENCH (M4 x 110mm - BLK)	1PC
2	BOLT (M6 x 50mm - RBW)	24PCS
3	LOCK WASHER (1/4" - BLK)	24PCS
4	FLAT WASHER (M6 x 13mm - RBW)	24PCS
5	WOOD DOWEL (M8 x 30mm)	8PCS

## ITEM: 709698 ASSEMBLY INSTRUCTIONS



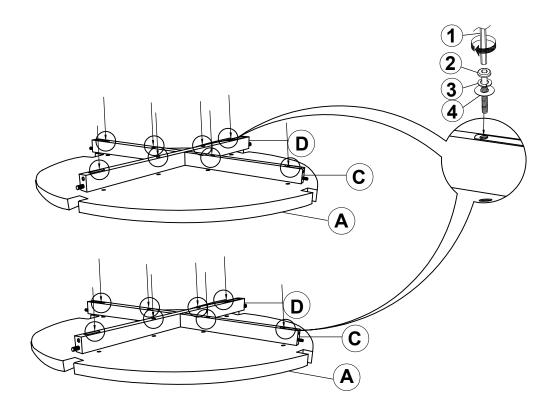
### STEP 1



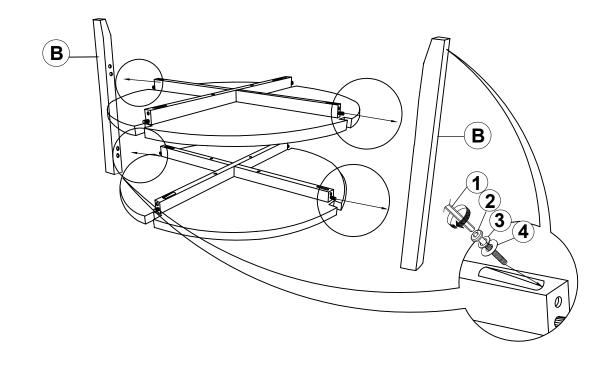
## ITEM: 709698 ASSEMBLY INSTRUCTIONS



### STEP 2



### STEP 3



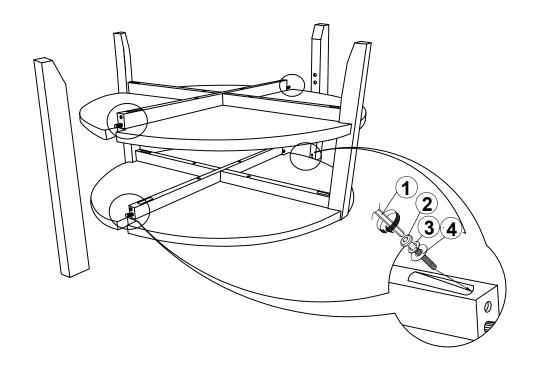
PAGE 4 OF 5

COASTERFURNITURE.COM

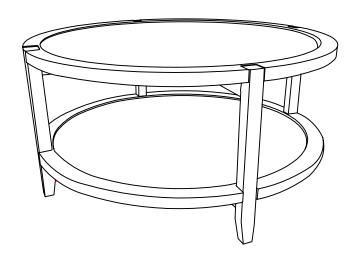
## ITEM: 709698 ASSEMBLY INSTRUCTIONS




### STEP 4



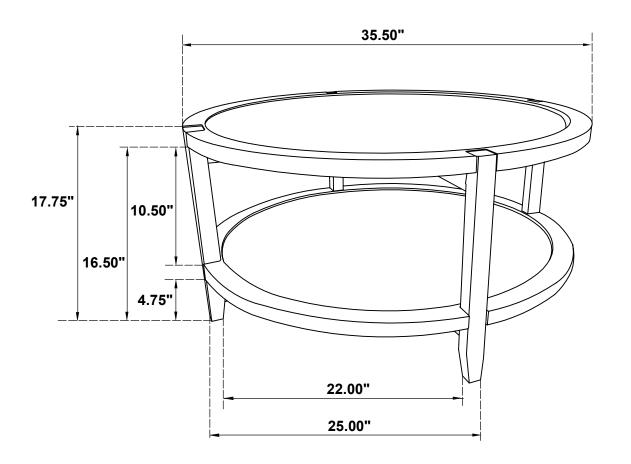
## STEP 5 COMPLETE





ITEM: 709698





Note: Dimension tolerance ±5%