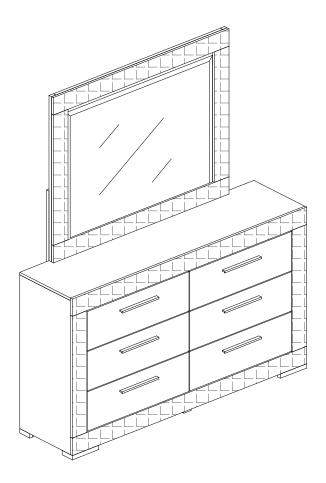


# ASSEMBLY INSTRUCTIONS COASTER FINE FURNITURE



Fine Furniture for every stage of life

224974 Mirror

## ITEM: 224974

### **ASSEMBLY INSTRUCTIONS**



#### **ASSEMBLY TIPS:**

- 1. Remove hardware from box and sort by size.
- 2. Please check to see that all hardware and parts are present prior to start of assembly.
- 3. Please follow attached instructions in the same sequence as numbered to assure fast & easy assembly.



#### **WARNING!**

- 1. Don't attempt to repair or modify parts that are broken or defective. Please contact the store immediately.
- 2. This product is for home use only and not intended for commercial establishments.





10 MINUTES

## PARTS IDENTIFICATION

A MIRROR

MIRROR SUPPORT
(PACKED WITH MIRROR)

2PCS

C DRESSER
\*FROM BOX ITEM 224973

## HARDWARE IDENTIFICATION

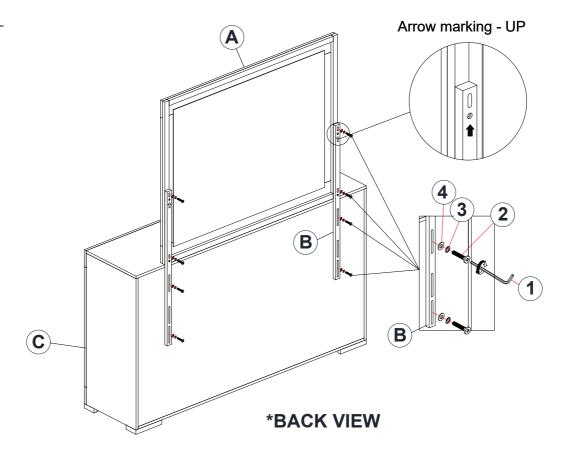
1	ALLEN WRENCH (M4 x 65MM - BLK)	1PC
2	BOLT (M6 x 35MM - BLK)	8PCS
3	LOCK WASHER (1/4" x 12ø - BLK)	8PCS
4	FLAT WASHER (1/4" x 19ø - BLK)	8PCS

ITEM: **224974** 

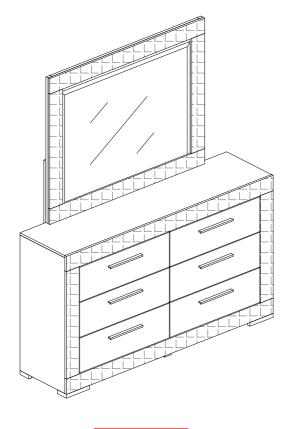
## **ASSEMBLY INSTRUCTIONS**



STEP 1

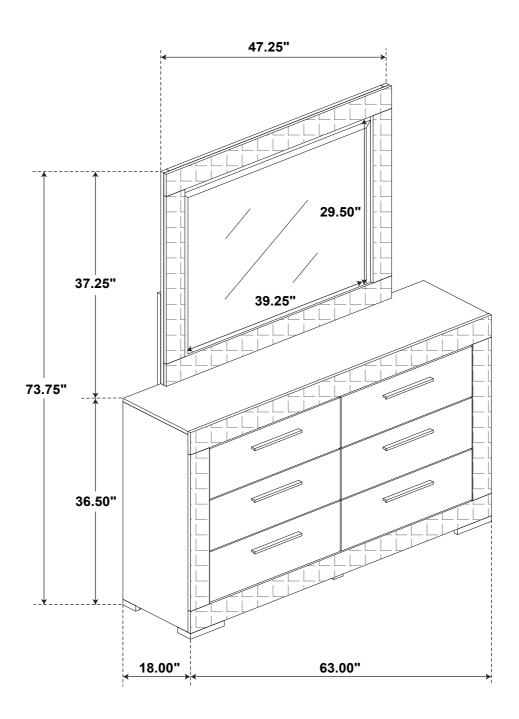


## STEP 2 COMPLETE









**Note: Dimension tolerance ±5%**