

ASSEMBLY INSTRUCTIONS COASTER FINE FURNITURE



Fine Furniture for every stage of life

721888 Coffee Table

REVISION 0: 07/31/2024

COASTERFURNITURE.COM

ITEM: 721888



ASSEMBLY INSTRUCTIONS

ASSEMBLY TIPS:

- 1. Remove hardware from box and sort by size.
- 2. Please check to see that all hardware and parts are present prior to start of assembly.
- 3. Please follow attached instructions in the same sequence as numbered to assure fast & easy assembly.



WARNING!

- 1. Don't attempt to repair or modify parts that are broken or defective. Please contact the store immediately.
- 2. This product is for home use only and not intended for commercial establishments.



ASSEMBLY TIME

10 MINUTES

PARTS IDENTIFICATION

A	ТОР	1PC
В	BOTTOM SHELF	1PC
С	LEG FRAME	1PC

HARDWARE IDENTIFICATION

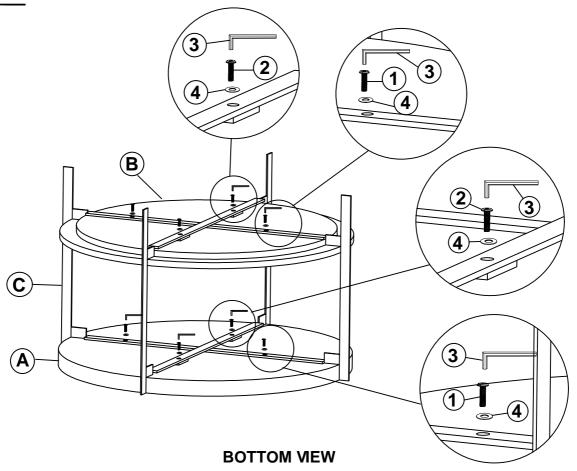
1	SHORT BOLT (M5 x 16mm - BLK)	4PCS
2	LONG BOLT (M5 x 20mm - BLK)	4PCS
3	ALLEN WRENCH (3mm - BLK)	1PC
4	FLAT WASHER (6mm - BLK)	8PCS

ITEM: **721888**

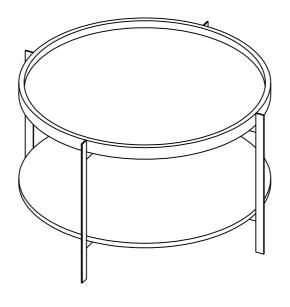
ASSEMBLY INSTRUCTIONS







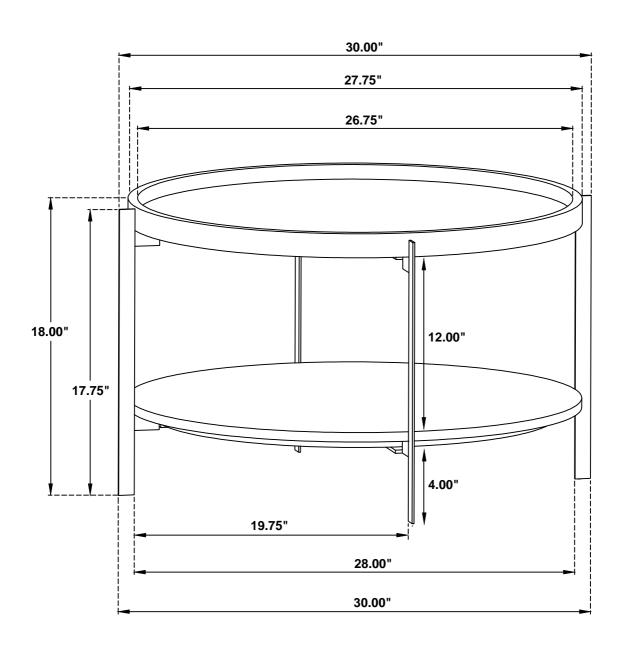
STEP 2 COMPLETE



CTEDENDALITHE COM

ITEM:**721888**





Note : Dimension tolerance ± 5%