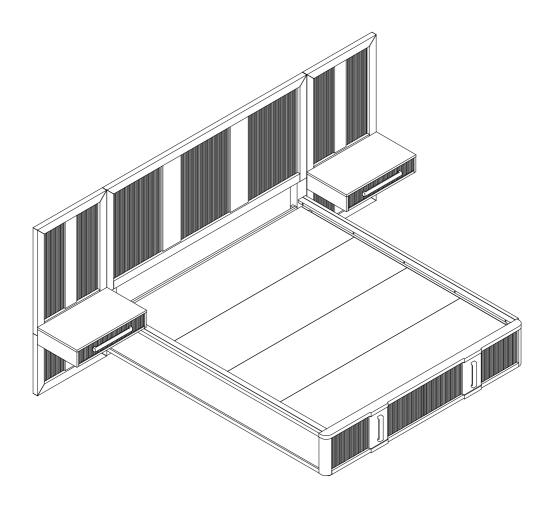


ASSEMBLY INSTRUCTIONS COASTER FINE FURNITURE



Fine Furniture for every stage of life

224907

Left & Right Wall Bed Panel With Nightand

REVISION 0: 10/03/2024

ITEM: 224907

ASSEMBLY INSTRUCTIONS



ASSEMBLY TIPS:

- 1.Remove hardware from box and sort by size.
- 2.Please check to see that all hardware and parts are present prior to start of assembly.
- 3.Please follow attached instructions in the same sequence as numbered to assure fast & easy assembly.



WARNING

- 1.Don't attempt to repair or modify parts that are broken or defective. Please contact the store immediately.
- 2. This product is for home use only and not intended for commercial establishments.





20 MINUTES

PARTS IDENTIFICATION

A	TOP PANEL		2PCS	BD BED FROM BOX 224900 Q	1SET
В	BOTTOM PANEL		2PCS	or	
С	DRAWER		2PCS		
D	DRAWER SUPPORT		2PCS	224900 KE	1SET
E	TOP PANEL SUPPORT	00	4PCS	or	
F	BOTTOM PANEL SUPPORT	(000)	2PCS	224900 KW	1SET

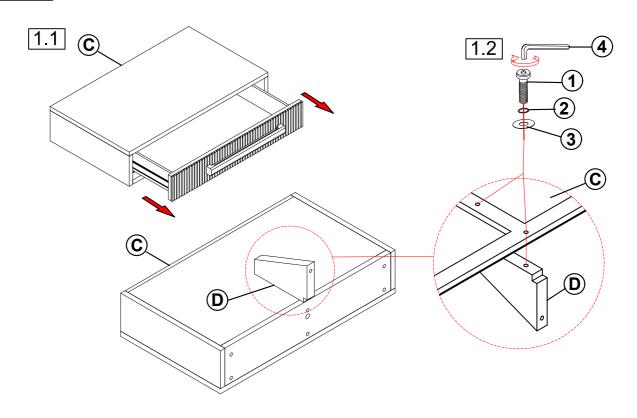
HARDWARE IDENTIFICATION

1	SHORT BOLT (1/4" x 45mm - RBW)		6PCS	5	LONG BOLT (5/16" x 50mm - RBW)	28PCS
2	SMALL LOCK WASHER (1/4" - RBW)	0	6PCS	6	BIG LOCK WASHER (5/16" - RBW)	28PCS
3	SMALL FLAT WASHER (1/4" x 19 x 1.5mm - RBW)		6PCS	7	BIG FLAT WASHER (5/16" x 19 x 1.5mm - RBW)	28PCS
4	ALLEN WRENCH (74 x 30 x 4mm - RBW)		∍ 1PC			

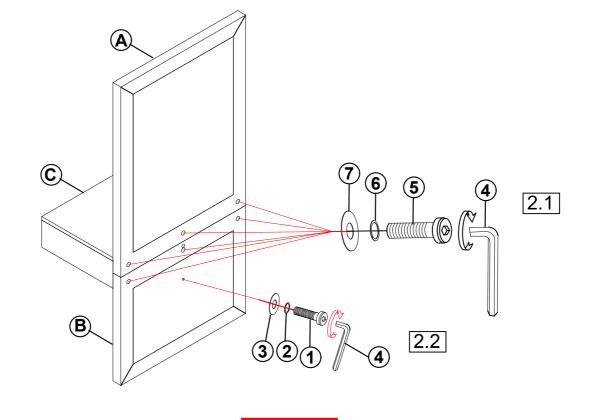
ITEM: **224907 ASSEMBLY INSTRUCTIONS**



STEP 1



STEP 2

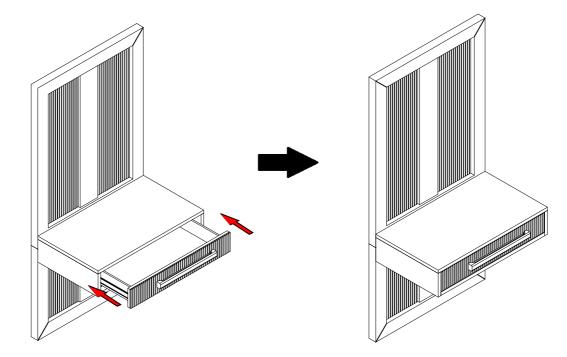


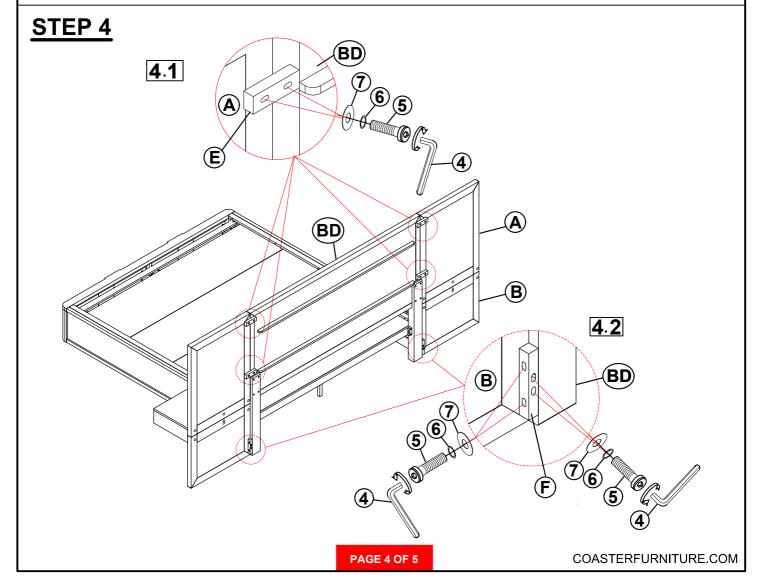
PAGE 3 OF 5

COASTERFURNITURE.COM

ITEM: **224907**ASSEMBLY INSTRUCTIONS STEP 3





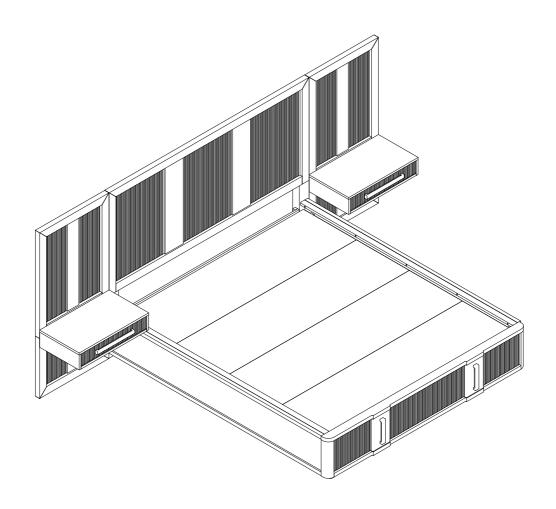


ITEM: **224907**

ASSEMBLY INSTRUCTIONS

COASTER FINE FURNITURE

STEP 5 COMPLETE

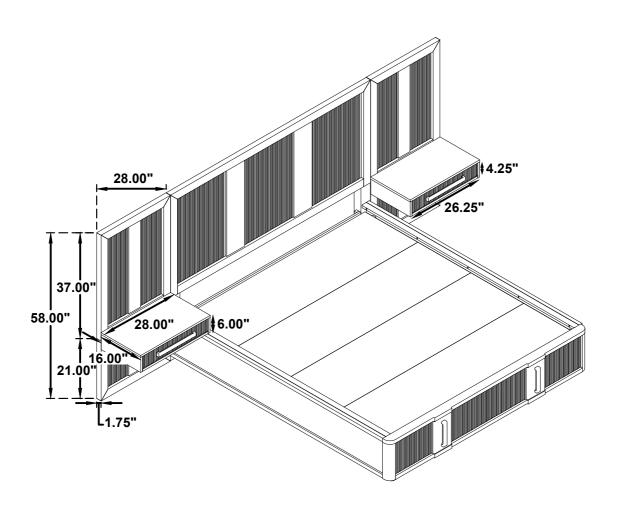




ITEM: **224907**



Inner Size of Drawer: 23.25"W x 12.75"D x 2.75"H x 0.25T



Note: Dimension tolerance ± 5%