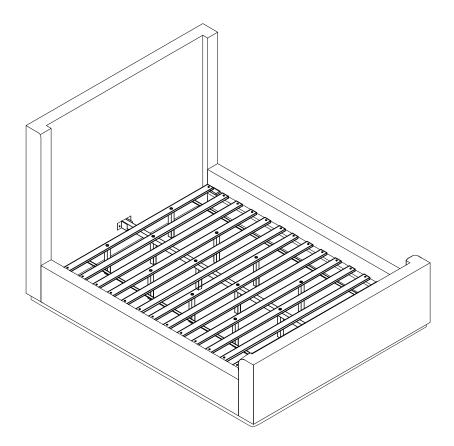


# ASSEMBLY INSTRUCTIONS COASTER FINE FURNITURE



Fine Furniture for every stage of life

302046KE (B1-B3) Eastern King Bed

**REVISION 0: 10/24/2023** 

PAGE 1 OF 5

COASTERFURNITURE.COM



#### **ASSEMBLY INSTRUCTION**

#### **ASSEMBLY TIPS:**

- 1. Remove hardware from box and sort by size.
- 2. Please check to see that all hardware and parts a represent prior to start of assembly.
- 3.Please follow attached instruction in the same sequenceas numbered to assure fast & easy assembly.



#### **WARNING!**

- 1.Don't attempt to repair or modify parts that are broken or defective. Please contact the store immediately.
- 2. This product is for home use only and not intended for commercial establishment.



ASSEMBLY TIME

15 MINUTES

### **PARTS IDENTIFICATION**

B1 (BOX1) A HEADBOARD		1PC
B2 (BOX2) B FOOTBOARD		1PC
<u>B3 (BOX3)</u>		
C BED RAIL		2PCS
D CENTER RAIL	Hu.	1PC
E ROLL SLAT(13PCS)		1SET
F BED RAIL SUPPORT		4PCS
G CENTER RAIL SUPPORT WITH LEVELER		4PCS
H BED SLAT SUPPORT WITH LEVELER		10PCS



#### **ASSEMBLY INSTRUCTION**

#### **ASSEMBLY TIPS:**

- 1. Remove hardware from box and sort by size.
- 2. Please check to see that all hardware and parts a represent prior to start of assembly.
- 3.Please follow attached instruction in the same sequenceas numbered to assure fast & easy assembly.



#### **WARNING!**

- 1.Don't attempt to repair or modify parts that are broken or defective. Please contact the store immediately.
- 2. This product is for home use only and not intended for commercial establishment.

#### HARDWARE IDENTIFICATION

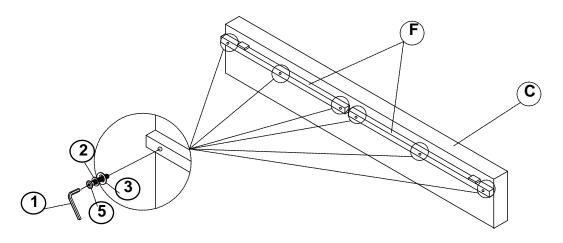
#### Z-B3 (BOX3) - HARDWARE PACK IS LOCATED IN 302046KE (B3)

1 ALLEN WRENCH (5mm - BLK)		1PC
2 LOCK WASHER (Ø5/16" - BLK)		36PCS
3 FLAT WASHER (Ø5/16" - BLK)		36PCS
4 SHORT BOLT (Ø5/16"x 25mm - BLK )		24PCS
5 LONG BOLT (Ø5/16"x 55mm - BLK )		12PCS
6 LONG FLAT HEAD SCREW (M4 x 35mm - BLK)	<del> </del>	26PCS
7 SHORT FLAT HEAD SCREW (M4 x 12mm - BLK)	(mmm>	2PCS
8 METAL BRACKET (150x100x2mm - BLK)		4PCS

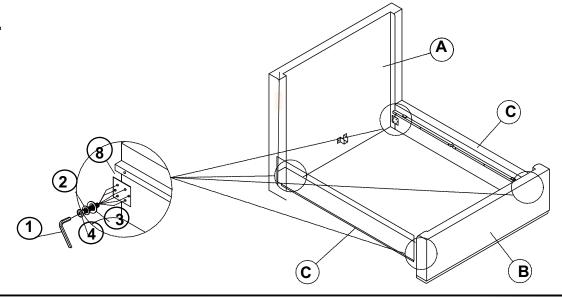


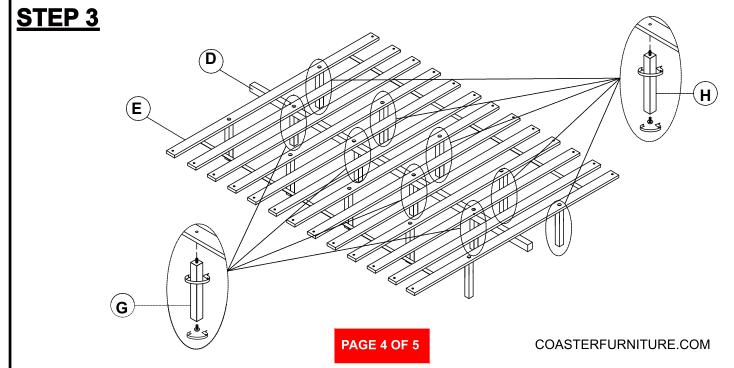
#### **ASSEMBLY INSTRUCTION**

### STEP 1



### STEP 2

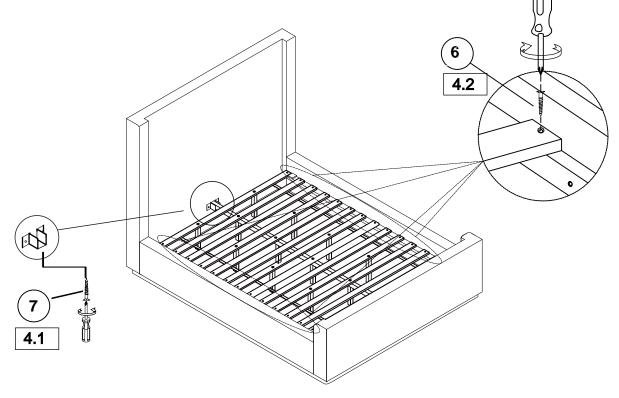




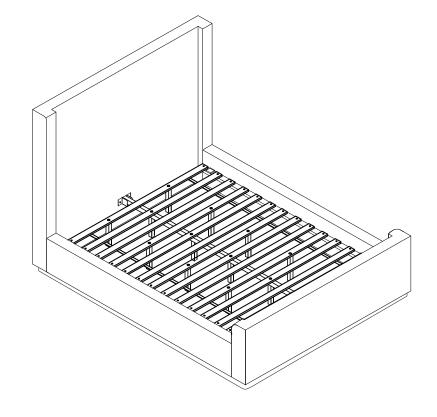


#### **ASSEMBLY INSTRUCTION**

### STEP 4



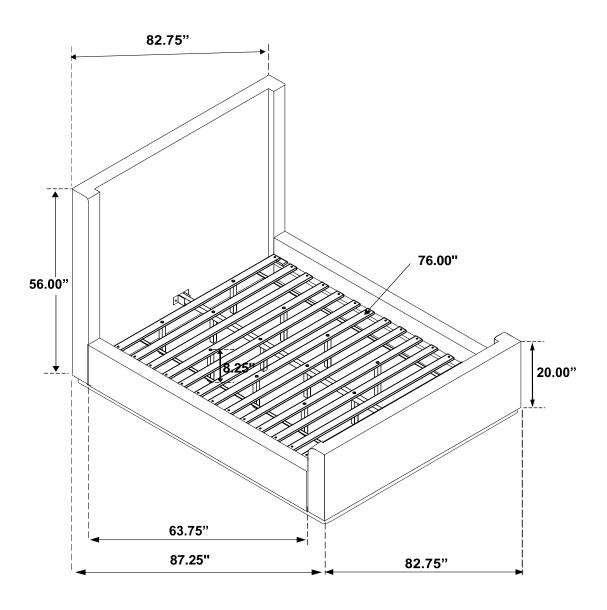
# STEP 5 COMPLETE



COASTERFURNITURE.COM



Inner Size: 76.00"W X 80.00"D



Note: Dimension tolerance ± 5%