

### ASSEMBLY INSTRUCTIONS COASTER FINE FURNITURE



Fine Furniture for every stage of life

**REVISION 0**: 03/05/2025

## 904138 STORAGE OTTOMAN

PAGE 10F 4

**COASTERFURNITURE.COM** 

### ITEM:904138

#### **ASSEMBLY INSTRUCTIONS**



#### **ASSEMBLY TIPS:**

- 1.Remove Wood legs from ottoman and sort by size.
- 2. Please check to see that all parts are present prior to start of assembly.
- 3.Please follow attached instruction in the same sequence as numbered to assure fast & easy assembly.



#### WARNING!

- 1.Don't attempt to repair or modify parts that are broken or defective. Please contact the store immediately.
- 2. This product is for home use only and not intended for commercial establishment.

ASSEMBLY TIME

**3 MINUTES** 

### PARTS IDENTIFICATION

A BASE



1PC

**B WOOD LEG** 

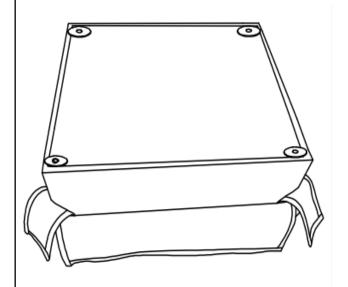


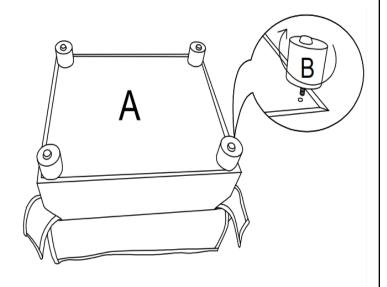
4PCS

### ITEM:904138

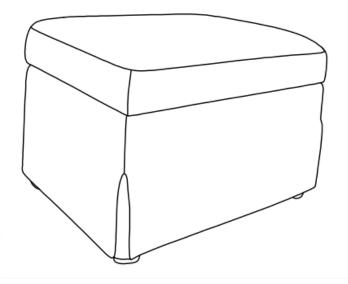


STEP 1





#### **STEP 2** COMPLETE

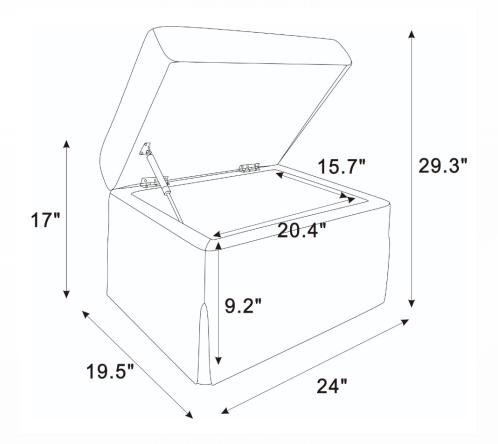


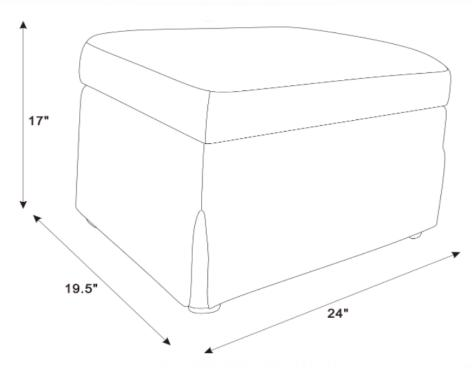
PAGE 3 OF 4

COASTERFURNITURE.COM

# ITEM:904138







Note: Dimension tolerance ±5%

PAGE 4 OF 4

COASTERFURNITURE.COM